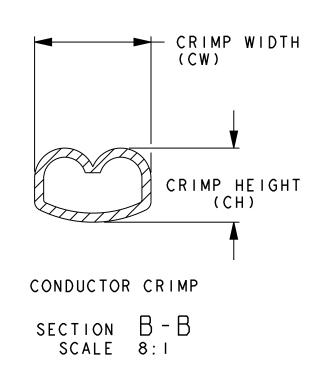
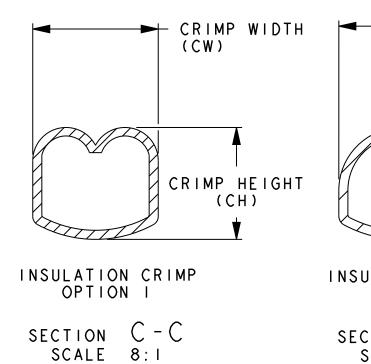
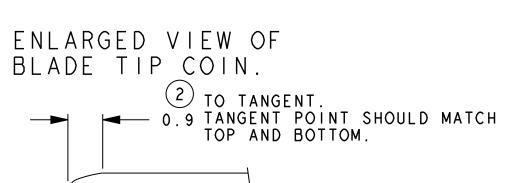


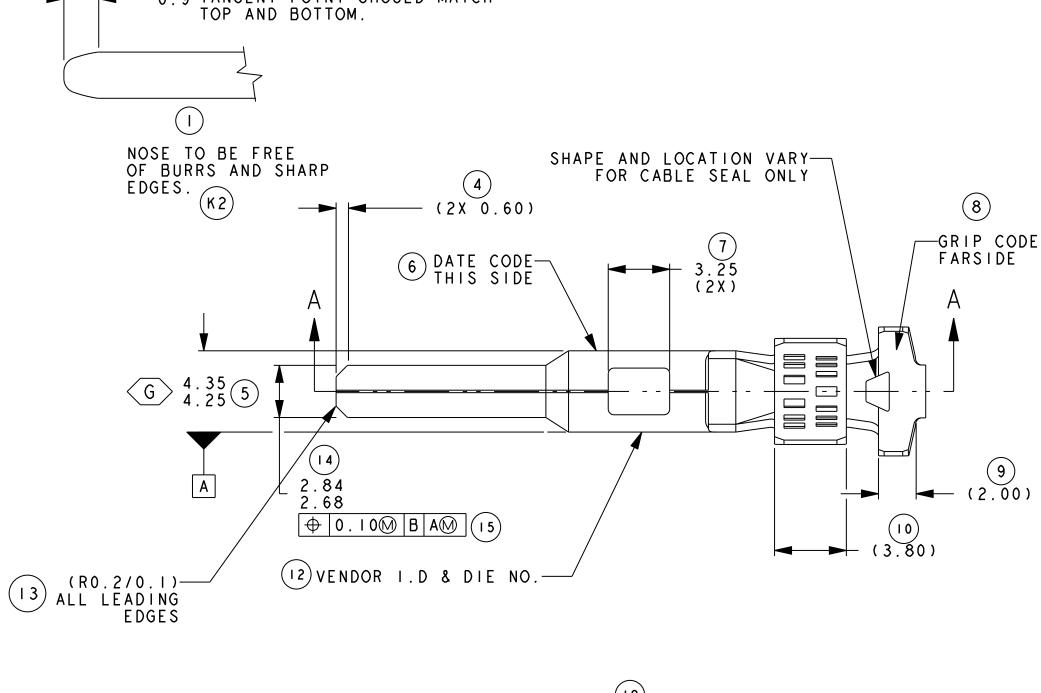
			7			16			Ι5			4	1		3		12	
	A A A A			10AG 10		7.6		2.30 3.4	5.00	6.0	0.30	1.10	31.2	8.0	SEALED			
				10AG 10AUS 10	5.6	6.8	2.30		3.20	4.5		1.00	30.7	7.5	UNSEALED		CABLE # SEAL (CS) UNSEALED (US)	WIRE SIZE AWG
	AA			12AG 12TS 12	E (7.6	2.30	3.2	4.60	5.7	0.30	1.00	31.2	8.0	SEALED			
 				12AG 12TS 12	5.6										UNSEALED NOT AVAILABLE		US CS	22 18
				I 4 A G I 4 T S I 4	-	6.4	1.45	2.6	4.20	5.6		۱.40	31.2	8.0	SEALED	=	US	20 18 20
				I 4AG I 4AUA I 4AU	4.3	5.1			2.25	3.5		0.60	30.7	7.5	UNSEALED		CS	I 4 1 6
				4	4.4	6.3	1.00	3.1	١.75	4.3		0.60	30.7	7.5	UNSEALED		US	4
				18AG 18TS 18	3.4	5.5	1.00	2.3	3.60	4.5		1.10	31.2	8.0	SEALED	US	16 2(18/20)	
				18AG 18AUA		4.2			١.75	3.0		0.60	30.7	7.5	UNSEALED		CS	N / A
				18AUD 18AUS 18AU													US CS	N/A 10 12
				18 22AUA 22AUS 22AUD	3.1	3.6	Ι.00	2.2	۱.40	2.7		0.60	30.7	7.5			US	0 2
			ΛΕΙ ΡΗΙ	22AU 22AU 22											UNSEALED			
PHI ₹T /.	DELPHI NMCI REV.	DELPHI UNPLATED PART NO.*	DELPHI PART REV. UNPLATED	GAGE STAMP	A	В	Ø (ĆI)	C 2	Ø (DI)	D 2	К	L	(V)	(W)	TYPE OF GRIP			

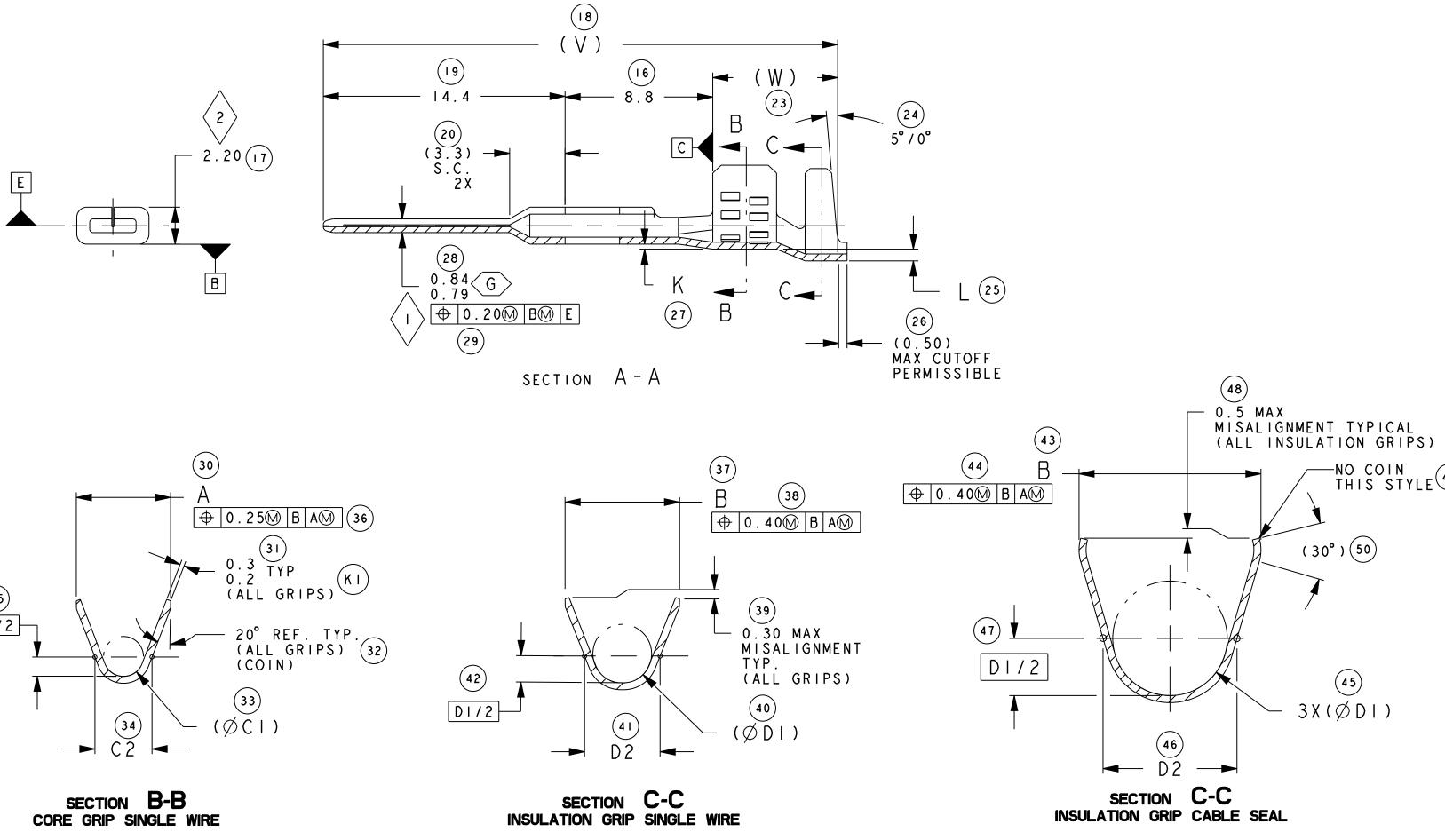
•	TYPE 3 OPTION # 6	TYPE 2 OPTION # 7
N	PRE TIN/SILVER (INLINE)	POST SILVER (IN LINE)
	TIN SILVER PLATE	ELECTRO DEPOSITED PURE SILVER, NICKLE UNDERPLATE NOT REQ.
TE	TIN SILVER PLATE	ELECTRO MATT TIN PLATE
	TIN SILVER PLATE	ELECTRO MATT TIN PLATE

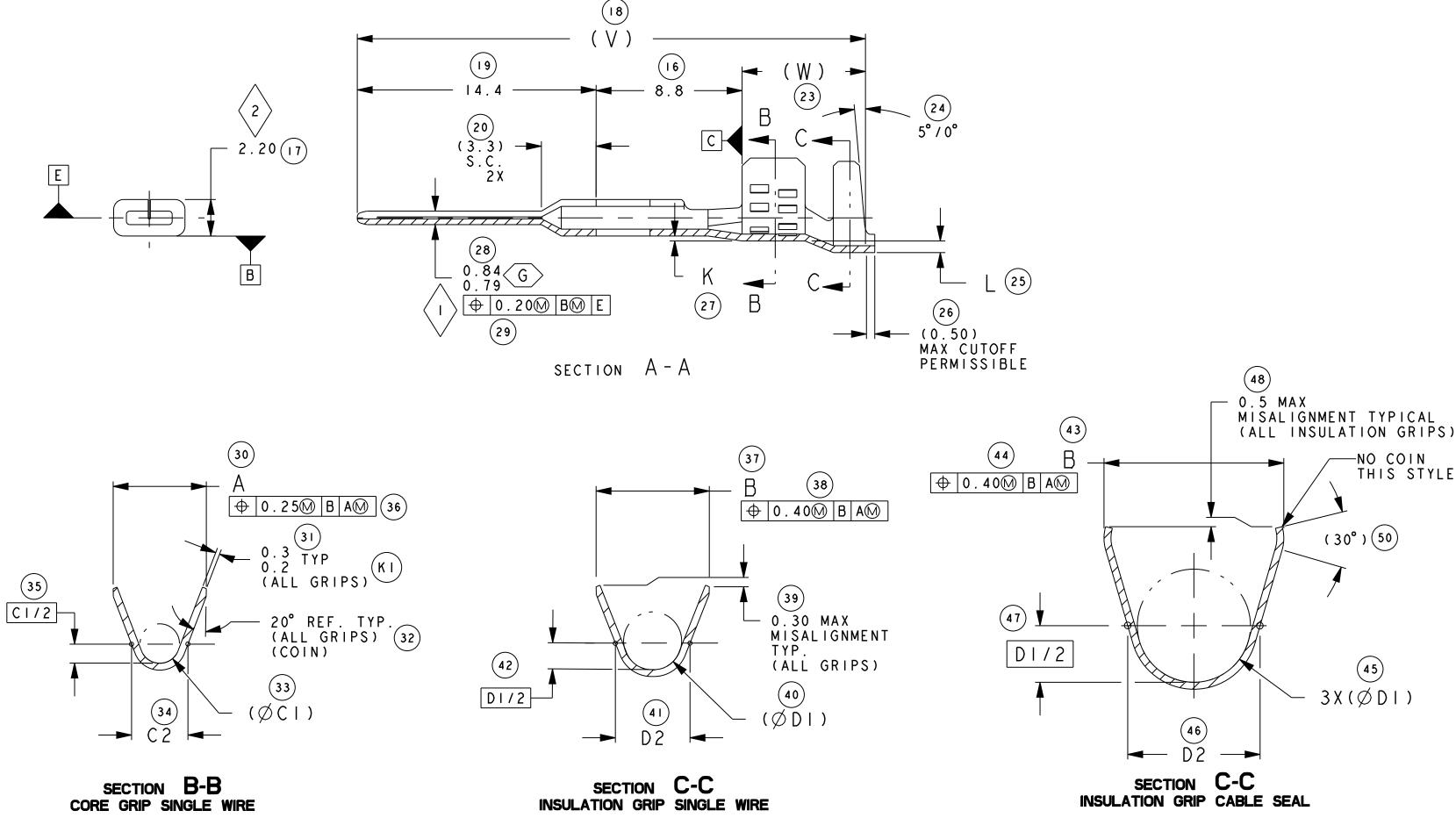




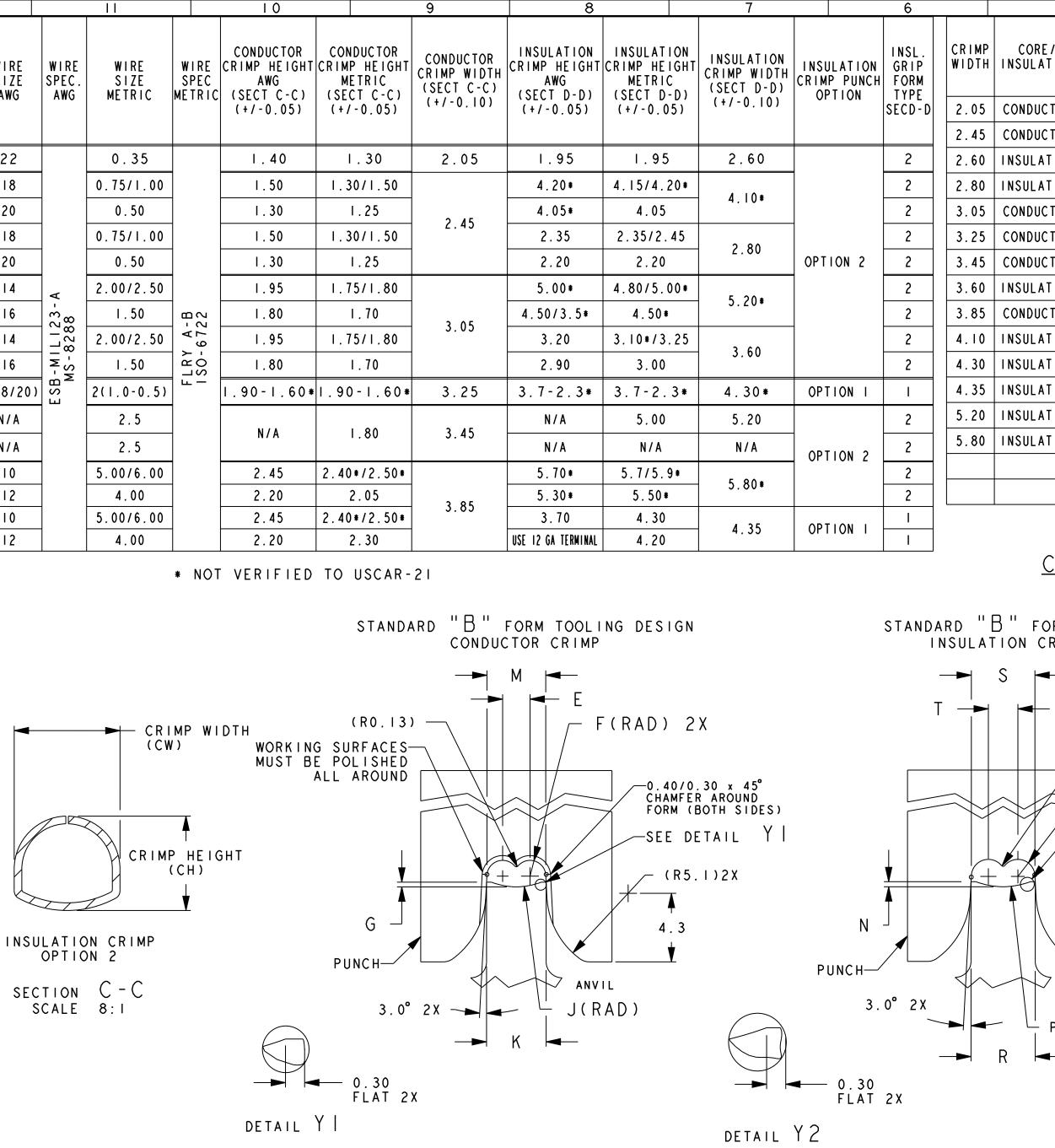








| 4



MATERIAL TYPE I: COPPER ALLOY PRE PLATED, SEE PLATING CHART FOR INFORMATION MATERIAL TYPE 2: COPPER ALLOY BARE MATERIAL, POST PLATED, SEE PLATING CHART FOR INFORMATION. MATERIAL TYPE 3: COPPER ALLOY PRE PLATED, SEE PLATING CHART FOR INFORMATION

MATERIALS:

5			4				3			2			1		Ŧ
E/ ATION	INSULATIC CRIMP OPTION	±0.03	F ±0.03	±0.03			L ±0.03 OFFSET BETWEEN ANVILS		N ±0.03		R ±0.03	\$ ±0.03	T ±0.03	U ±0.03	3
C T OR C T OR		0.92	0.53	0.12	2.56 3.06	1.99 2.38		1.97 2.36							┟
ATION ATION	2						0.60		0.16	3.25 3.50	2.53 2.72	2.50 2.69	N / A N / A	N / A N / A	
CTOR		1.36	0.79	0.22	3.81	2.96									_ F
C T OR C T OR		I45	0.84	0.22	4.06 4.31	3.12 3.35		 3.32							
ATION	2						0.60		0.25	4.50	3.50	3.46	N/A	N/A	
C T OR A T I ON	2	I.72	0.99	0.28	4.81	3.70	0.60		0.30	5.12	 3.98	3.94	 N/A	N/A	
ATION ATION							0.60		0.32	5.38 5.10	4.17 4.70	4.I3 4.64	I.92	, 	- (-
ATION	2						1.00		0.30	5.50	5.00	4.94			
ATION	2						1.00		0.47	6.10	5.60	5.52			
		ТОО						- –		V)					
		100				<u> </u>	<u>n (re</u>	<u> </u>		<u> </u>					
	TOOLI POPTI		GIGN		ST		d "D" sulatio					N			
◀—	0111					1 14	OULATIO			1101	L				0
_	(R0.13)					s	◀—						
/	/ _	U (F							P(R	AD)					┝
\square	<u>_</u> s	SEE DE	TAIL	Y 2					\sim		——SEE	DETA	il Y	′ 3	
										1	_	- (R5	. 1)2X		
			(R5.I)) 2 X		¥									
\	\downarrow^{+}	4.3			Ν				\ _	\downarrow^{+}	4.3				
X		4.3			-				\checkmark		4.3				
> anv	ΙL				3	. 0° 21	x th		\geq						
P (R /	AD)		ſ)			 R •	◀—						
◀—						. 30	1	· · · ·							╞
			ſ	DETAII	_	LAT 2	X						£		
			L	DETATI	_ 10								Ð		
													₽		
											ACTU	AL SI	ZE		┝
	NOTES														
	I) C	ONFORM					SECTION		DECIC	TANOT					
	S S	ECTION AE/USC	N 5.2. CAR-12	2 REV		rı IE	RMINAL	dend	πesis	TANCE					┠
	F	AE/USC ORD SD	DS VER												
		ERMINA XCEPT			CAL A	BOUT	CENTERL	INE							
	I	I ME NS I PL ACE PL ACE	±0.2	25	ANCE :										
	A	NGULAF	≀ ±3°			<u> </u>	EODMAT								┝
	R	EFEREN	ICE F.	C.I.	DRAWI	NG 15	FORMATI 007 FOR OR SEAL	UNSE		CAVIT	Y				
/	5) S		CAR DR	AWING	EWCA		FOR DI			СТ МА	TING				(
	$\langle \rangle$ –		-	-		IREME	NTS PER	USCA	RREQ	UIREM	ENTS.	(2)			
K							TION FO S. (2)	RMAN	UFACT	URING					
G		ND I C A T IANUF AC					NSPECTI 2)	ON FO	R						
	9) C	NLY BA	LLOON	DIME	NSION	IS AND	NOTES ONS AND								
	В	E TREA	ATED A	S INF	ORMAT	IONAL	•				DALLU	5110 0			
	iu) L	ASI BA	LLUON	NUMB	∟к: 5	ου, ΟΜ	T 3,	, 21, 2	۷						
	CR	IMP NO	TES:												
	AN	D VALI	DATED	TO U	SCAR-	21 US	NG DIME ING FCI REFERE	TOOL						S.	
	2.	WIRIN	G SUP	PLIER	ES AR	ε το	REFERE DEVELOP	AND							
	S P R E	ECIFIC V.2.	ATION NOTE	S AND THAT	PROC AS ST	ESSES ATED	ĀCCORD IN USCA CRIMPIN	ING T R-2I,	O ALL WIRI	ASPE NG SU	CTS O PPLIE	F USC R DEF			
	CO	NNECTO	R FUN	CTION	S. (SEE U	SCAR - 2 I SS I STAN	REV.	2 4.2	.5.1)	; CON		DELPH	I	ſ
	NO	TED NO	MINAL	OFFS	ET BE	TWEEN	ION: I THE CO	NDUCT	OR GR	IP AN	D				
	T H S Y	IS FEA STEM F	TURE UNCTI	DURIN ON.	G CIM ACCEP	PING (TBILI	ED BY T CAN NEG TY OF T	ATIVE HE AC	LY IM TUAL	PACT (NOTED	CONNE CRMP	CTOR ED OF			
	CR	IMPING	SPEC	IFICA	TION,	AND	CRIMPIN MP NOTE	G PRO					_ · ,		
49	VA	RIOUS	CONNE	CTOR	APPLI	CATIO	ION: C NS. NO	RMALL	Y, FO	R DES	IGN P	URPOS	ES,		F
	RE TO	LATIVE LERANC	TO T ES DE	ERMIN FINED	AL DA WITH	TUM " IN A	IMP ANG B" CAN HARNESS	BE AS MAKE	SUMED R´S C	. AC RIMPI	TUAL (NG PR)	CRIMP OCESS			
	FΟ	R A SP	ECIFI	C CON	NECTO	R APP	LICATIO PECTS O	N MUS	T ΒΕ	VARIF	IED A	S SUI		.2.5.	
			13-000	91	FC0421	399 AUULU) NMCI REV. CO)LIIMNC A	20. RI ADT	THICK TO	NE 602 m	15 0 10 7) M		╞
			13-0009	91 -	ECO421 DELPHI	054 - TA Part Nu	BLE UPDATED MBERS MOVED	WITH NEW FROM MVL	DELPHI F TO DELPH	PART NUMB	ERS.				
			13-0003 -	-	REVISE		LPHI PART NU Drawn in PDS								
			ECN-NO. PRODUCT SPEC.		IGING SPEC.	APPLICATION S		IT DELPHI		N AND/OR IT			HTS RESERVE IDENTIAL INFO CAD MATH DATA		
			- TOLERANCES	SEE N	- DTES	- ITERIAL ;	REPRODUCTI COMMUNICAT	ION, DISTRIBUT IION OF ANY CO SURFACE FIN	ONTENT TO OTHE	RS, WITHOUT E	CKARD ELECTRIC	AL/ELECTRONIC	PROHIBITED.	CAD SYSTEM	
			COUNTERPART Nr. Do not meas	CI5004 SURE DRAWING		DLOUR : DOL NO.	- - D472	ECO Loc.	- - Code AN			<u>/I, NI</u>	NARCHITECTURE	pro/eng. Dungsize AO	
				DATE		TLE	V71L	•• »*		DRAWING N			REV.	A U APPROVAL LEVE	

C15005-CUST

See Table

SERIAL RELEASED

06/26/06

BY

ILE NAME

Bob CUE

Matt MAJOR

02/15/13 Sucha SIAN ESR NO. - CAT. NO.

BLADE TYPE - MALE

[APEX 2.80MM SYSTEM]

15005-CILST DOCUMENT UNDER PDS CONTROL NO MODIFICATION ALLOWED OUTSIDE

SHEET