
Model 68 3/8" Square Multiturn Cermet Trimming Potentiometer



ELECTRICAL

Standard Resistance Range	10 Ohms to 2 Megohms
Standard Resistance Tolerance	$\pm 10\% (<100 \text{ Ohms} = \pm 20\%)$
Input Voltage	200 Vdc Max. or rms not to exceed power rating
Slider Current	100 mA Max. or within rated power, whichever is less
Power Rating	0.5 Watts at 85°C derating to 0 at 125°C
End Resistance	2 Ohms Max.
Actual Electrical Travel	20 turns nominal
Dielectric Strength	900 Vrms
Insulation Resistance	1,000 Megohms Min.
Resolution	Essentially infinite
Contact Resistance Variation	1% or 1 Ohm Max., whichever is greater

ENVIRONMENTAL

Seal	85°C Fluorinert® (No Leaks)	
Temperature Coefficient	±100 ppm/°C (<100 Ohms = ±250 ppm/°C)	
Operating Temperature Range	-55°C to +125°C	
Thermal Shock	Five cycles -55°C to +125°C (1% ΔRT, 1% ΔVR)	
Moisture Resistance	Ten 24 hour cycles (1% ΔRT, IR 1,000 Megohms Min.)	
Shock	6 ms sawtooth, 100 G's (1% ΔRT, 1% ΔVR)	
Vibration	20 G's, 10 to 2,000 Hz (1% ΔRT, 1% ΔVR)	
High Temperature Exposure	250 hours at 125°C (2% ΔRT, 2% ΔVR)	
totational Life 200 cycles (
Load Life	Life 1,000 hours at 70°C & 0.5 Watts (2% ΔF	
Resistance to Solder Heat	260°C for 10 sec. (1% ΔRT)	

MECHANICAL

Mechanical Stops	Clutch action, both ends
Torque, Starting	5 ozin. Max. (0.035 N-m)
Weight	0.04 oz. nominal (1.1 grams)

Specifications subject to change without notice. Fluorinert® is a registered trademark of 3M Company.



4200 Bonita Place, Fullerton, CA 92835 USA

Phone: 714 447 2345 Website: <u>www.bitechnologies.com</u>

June 3, 2010 Model 68 page 1 of 3



Model 68

PACKAGING

Standard (no code): Boxes. Capacity = 100 units for 68W. 50 units for all other pin styles.

Option (TR code, available for 68W & 68X only): Tape & Reel. All units oriented with #1 pin to the right of the direction of feed.

Таре	Width =	18 mm	
	Sprocket =	Single hole, 0.050" spacing 1,000 units	
	Capacity =		
	Seat plane to centerline of sprocket hole =	0.71" (18 mm)	
Reel	Diameter =	14" (363 mm)	

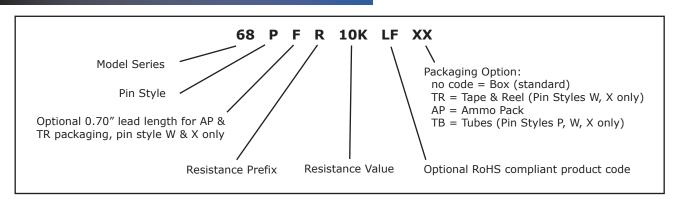
Option (AP code, available for 68W & 68X only): Ammo Pack. All units oriented with #1 pin to the right of the direction of feed.

Ammo	Tape Fold =	12" (305 mm)
	Box =	1.8" x 13" x 10"
	((46 mm x 330 mm x 254 mm)

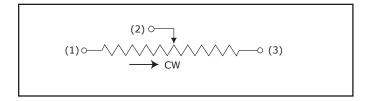
Option (TB code): Tubes. All units oriented with #1 pin to same side. Tube capacity = 50 units.

	Pin Style	Р	w	х
Dimensions	Width =	0.57"	0.33"	0.33"
	Height =	0.66"	0.90"	0.90″
	Length =	20.9"	20.4"	24.4"

ORDERING INFORMATION



CIRCUIT DIAGRAM



STANDARD RESISTANCE VALUES

l	10	200	5K	50K	500K
	20	500	10K	100K	1Meg
	50	1K	20K	200K	2Meg
I	100	2K	25K	250K	

BI Technologies Corporation

4200 Bonita Place, Fullerton, CA 92835 USA

Phone: 714 447 2345 Website: www.bitechnologies.com

June 3, 2010



Model 68 page 2 of 3