# **Single Turn Trimmer**

# Model 72



#### Features:

- 3/8" square
- Single turn
- Cermet



# **Electrical**

Standard Resistance Range, Ohms	10 to 2Meg
Standard Resistance Tolerance	±10% (<100 Ohms = ±20%)
Input Voltage, Maximum	200 Vdc or rms not to exceed power rating
Slider Current, Maximum	100mA or within rated power, whichever is less
Power Rating, Watts	0.5 at 85°C derating to 0 at 125°C
End Resistance, Maximum	2 Ohms
Actual Electrical Travel, Nominal	244°
Dielectric Strength	900 Vrms
Insulation Resistance, Minimum	1,000 Megohms
Resolution	Essentially infinite
Contact Resistance Variation, Maximum	1% or 1 Ohm, whichever is greater

## **Environmental**

Seal	85°C Fluorinert® (No Leaks)
Temperature Coefficient, Maximum	±100ppm/°C
Operating Temperature Range	-55°C to +125°C
Thermal Shock	5 cycles, -55°C to +125°C (1% ΔRT, 1% ΔVR)
Moisture Resistance	Ten 24 hour cycles (1% $\Delta$ RT, IR 100 Megohms Min.)
Shock, 6ms Sawtooth	100G's (1% ΔRT, 1% ΔVR)
Vibration	20G's, 10 to 2,000 Hz (1% ΔRT, 1% ΔVR)
High Temperature Exposure	250 hours at 125°C (2% ΔRT, 2% ΔVR)
Rotational Life	200 cycles (3% ΔRT)
Load Life at 0.5 Watts	1,000 hours at 70°C (2% ΔRT)
Resistance to Solder Heat	260°C for 10 sec. (1% ΔRT)

### **Mechanical**

Mechanical Stops	Solid
Torque, Starting Maximum	3 ozin. (0.021 N-m)
Weight, Nominal	.025 oz. (0.70 grams)

Issue B 04/2019 Page 1

# **Single Turn Trimmer**

### Model 72



## **Packaging Information**

Standard: Boxes

Capacity = 100 Units

Option: Tubes

All units oriented with #1 pin to same side.

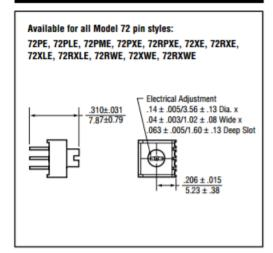
	Pin Style		P, PM	X, XL, XW, RW	
Magazine	Width	=	0.47"	0.29"	
	Height	=	0.54"	0.76"	
	Length	=	20.5"	20.1"	
	Capacity	=	50 Units	50 Units	

Option: Tape & Reel, Ammo Pack (Available only for 72RW only)


All units oriented with #1 pin to the right of the direction of feed.

Seat Plane to Centerline of Sprocket Hole .71" (18.03 mm) Tape Width 18 mm Sprocket Single Hole .50" spacing 1,000 Units Capacity Reel Diameter 14" (356mm) Tape Fold 12" (305mm) Ammo Box 1.8" x 13" x 10" (46mm x 330mm x 254mm)

#### EXTENDED ROTOR OPTION (Inch/mm)

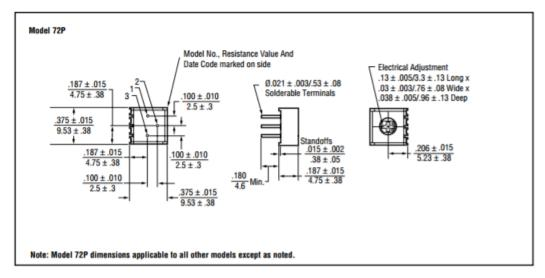


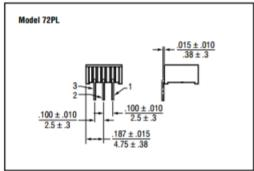
#### ADJUSTMENT KNOB OPTION (Inch/mm)

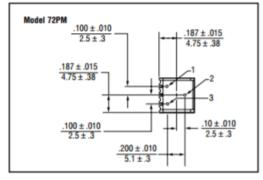


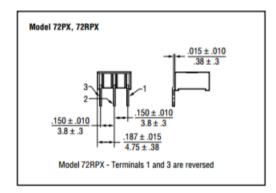


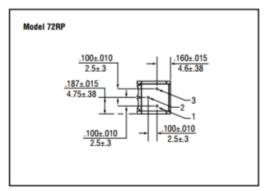
# **Outline Drawings—Top Adjustment**













# Outline Drawings-Side Adjustment

