

Cascadable Amplifier 10 to 1200 MHz

Rev. V3

Features

- HIGH GAIN TWO STAGES: 23.5 dB (TYP.)
- LOW NOISE: <3.8 dB (TYP.)
- HIGH OUTPUT LEVEL:+15.0 dBm (TYP.)
- WIDE POWER SUPPLY RANGE: 5 TO 15 VOLTS

Description

The A66 RF amplifier is a discrete hybrid design, which uses thin film manufacturing processes for consistent performance and high reliability.

This 2 stage bipolar transistor feedback amplifier design displays impressive performance over a broadband frequency range. An active DC biasing network insures temperature-stable performance.


Both TO-8 and Surface Mount packages are hermetically sealed, and MIL-STD-883 environmental screening is available.

Ordering Information

Part Number	Package	
A66	TO-8	
SMA66	Surface Mount	
CA66 **	SMA Connectorized	

^{**} The connectorized version is not RoHs compliant.

Product Image



Electrical Specifications: $Z_0 = 50\Omega$, $V_{CC} = +15 V_{DC}$

Davamatan	Heite	Typical	Guaranteed	
Parameter	Units	25°C	0° to 50°C	-54° to +85°C*
Frequency	MHz	5-1250	10-1200	10-1200
Small Signal Gain (min)	dB	23.5	22.0	21.0
Gain Flatness (max)	dB	±0.3	±0.7	±1.0
Reverse Isolation	dB	32		
Noise Figure (max)	dB	4.0	5.0	5.5
Power Output @ 1 dB comp. (min)	dBm	15.0	14.0	13.5
IP3	dBm	+28		
IP2	dBm	+40		
Second Order Harmonic IP	dBm	+45		
VSWR Input / Output (max)		1.5:1 / 1.5:1	1.9:1 / 1.9:1	2.0:1 / 2.0:1
DC Current @ 15 Volts (max)	mA	64	67	70

Absolute Maximum Ratings

Parameter	Absolute Maximum	
Storage Temperature	-62°C to +125°C	
Case Temperature	+125°C	
DC Voltage	+17 V	
Continuous Input Power	10 dBm	
Short Term Input power (1 minute max.)	100 mW	
Peak Power (3 µsec max.)	0.5 W	
"S" Series Burn-In Temperature (case)	+125°C	

Thermal Data: $V_{CC} = +15 V_{DC}$

Parameter	Rating
Thermal Resistance θ_{jc}	145°C/W
Transistor Power Dissipation P _d	0.405 W
Junction Temperature Rise Above Case T _{jc}	59°C

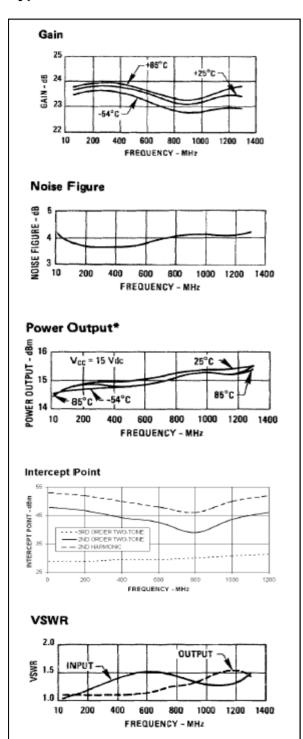
^{1 *} Over temperature performance limits for part number CA66, guaranteed from 0°C to +50°C only.



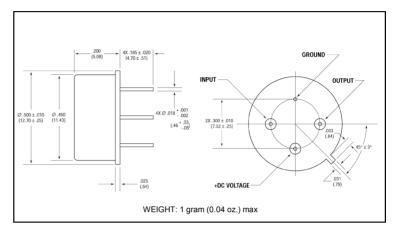
Cascadable Amplifier 10 to 1200 MHz

Rev. V3

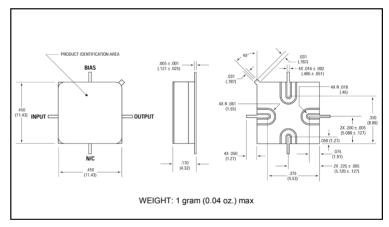
Typical Performance Curves at +25°C



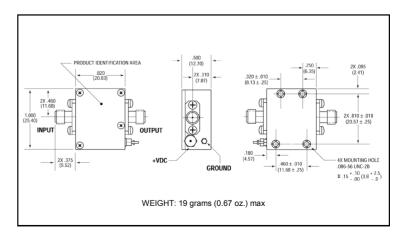
Outline Drawing: TO-8 *



Outline Drawing: Surface Mount '



Outline Drawing: SMA Connectorized *



* Dimensions are inches (millimeters) ±0.015 (0.38) unless otherwise specified.