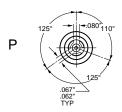
CONCENTRIC TWINAX 450 SERIES

Concentric Twinax 450 Series

3-lug & 4-lug Keyings



R

W

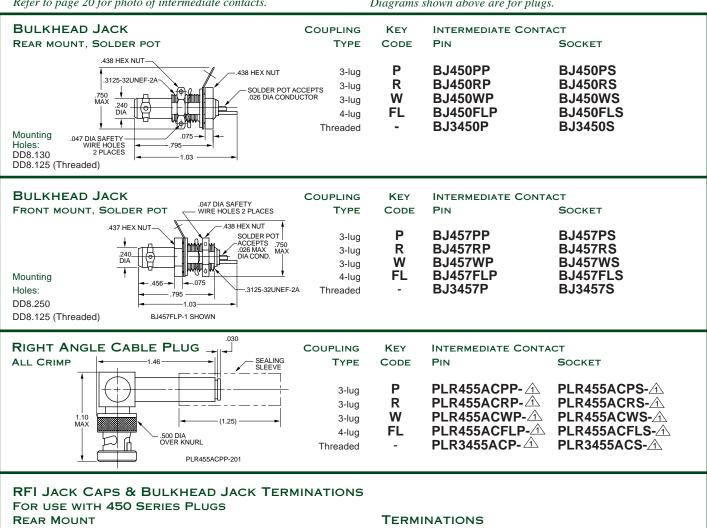
The 450 Series was designed for airborne digital data bus applications utilizing the MIL-STD-1553B data bus. The 450 Series will fit most twinax cables.

Refer to page 20 for photo of intermediate contacts.

Connectors are available in five different coupling configurations which include 3-lug versions with three (3) separate keyings, a 4-lug, and a threaded version with safety wire holes.

FL

Diagrams shown above are for plugs.



COUPLING		INTERMEDIATE CONTACT		
TYPE	RFI CAPS	PIN	SOCKET	
3-lug	RFI457- 🖄	TBJ451P- <u>∕</u> 3-R	TBJ451S- <u>∕</u> 3 -R	
3-lug	RFI457- 🖄	TBJ451P- <u>∕</u> 3 -R	TBJ451S- 🖄 -R	
3-lug	RFI457- 🖄	TBJ451P- <u>∕</u> 3 -R	TBJ451S-∕҈3 -R	
4-lug	RFI457FL-🖄	TBJ451FLP-🟂 -R	TBJ451FLS- 🖄 -R	
Threaded	RFI3457- 🖄	TBJ3451P- <u>∕</u> ₃ -R	TBJ3451S- 🖄 -R	

 \triangle - Refers to Cable Group Table see pages 91-133. "D" mounting holes see page 54 3 - For Chain options, see page 45.



CONCENTRIC TWINAX 450 SERIES

450 Series Intermediate Contact Assemblies PIN/SOCKET PS450AC-A

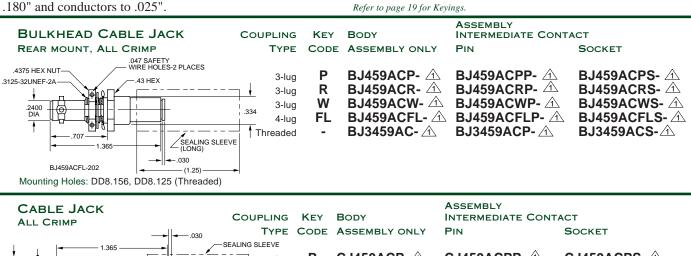
The 450 Series includes cable jacks and plugs with interchangeable contact assemblies. The contact and body assemblies may be ordered separately (see the facing page). Cable connectors accept cables with a maximum outer diameter of .180" and conductors to .025".

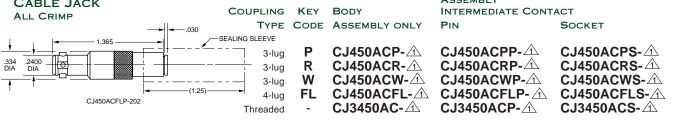


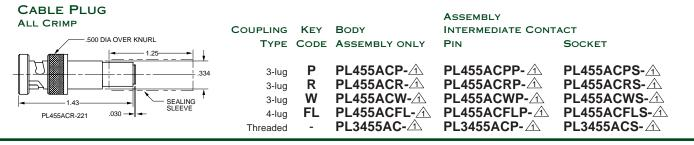
Contact the factory for exact specifications. For Trompeter

SP450AC-A

connectors which meet outgassing requirements, contact our technical support staff for more information. Compatible with Raychem DK-621 Series.







RFI PLUG CAPS & TERMINATIONS PLUGS FOR USE WITH 450 SERIES JACKS

COUPLING		INTERMEDIATE CONTACT	
TYPE	RFI CAPS	PIN TO MATE WITH	SOCKETS TO MATE
		SOCKETS	WITH PINS
3-lug	RFI455-🕸	TNG451P- <u></u> -R	TNG451S- 🖄 -R
3-lug	RFI455- 🖄	TNG451P- <u></u> -R	TNG451S- 🕸 -R
3-lug	RFI455- 🖄	TNG451P- 🖄 -R	TNG451S- 🕸 -R
4-lug	RFI455FL-🟂	TNG451FLP- 🖄 -R	TNG451FLS- 🖄 -R
Threaded	RFI3455- 🖄	TNG3451P-🖄 -R	TNG3451S- 🖄 -R

TERMINATIONS

🗥 - Refers to Cable Group Table see pages 91-133. "D" mounting holes see page 54 🛮 🖄 - Chain options see page 45