Effective Janaury 2016 Supersedes September 2011

# PV HEAVY DUTY three module photovoltaic surge protective devices for 600, 1000 and 1200Vdc systems



## **Catalog symbols:**

- BSPH3\_YPV
- BSPH3\_YPVR

### **Description:**

Eaton Bussmann<sup>™</sup> series three-module photovoltaic SPDs have a three-step DC switching device and feature *easy*ID<sup>™</sup> local visual indication and optional remote contact signaling.

Suitable for all PV systems in accordance with UL 1449 4<sup>th</sup> Edition and IEC 60364-7-712, these prewired solutions consist of a base and locking modules that are mechanically keyed to prevent the use of an incorrect replacement module.

Their short-circuit interrupting technology has a combined disconnection and short-circuiting (shunting) device for safe electrical isolation to prevent fire damage due to DC arcs along with an integrated DC fuse that allows safe module replacement without arc formation.

In case of insulation faults in the generator circuit, a reliable and tested fault-resistant Y circuit prevents damage to the surge protective devices.





Remote contact signaling available

*easy*ID™ local visual status indication

# **Standard local visual indication** The green and red visual indicator flags show the module protective status (green = good, red =

module protective status (green = good, red = replace).

BUSSMANN

#### **Optional remote contact signaling**

The three-pole terminal remote contact signaling option has a floating changeover contact for use as a break or make contact, according to circuit concept.

## **Specifications:**

#### System volts

- eal 600Vdc
  - 1000Vdc
  - 1200Vdc

#### Systems types

- Two energized poles (all voltages)
- One energized pole (600 and 1000Vdc)

#### Agency information

- UL Recognized
- CE
- RoHS compliant

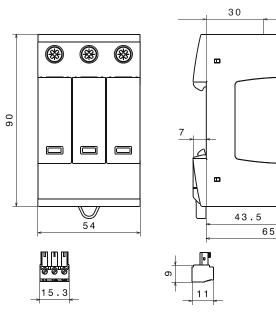
#### Mounting

• 35mm DIN-Rail

#### Warranty

· Five years

## **Dimensions - mm:**



Shown with optional remote contact signaling.

## Module circuit diagrams:

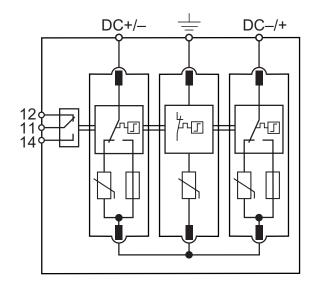
Shown with optional remote contact signaling



- Ζ ΜΟΥ
- -¬↓\_\_\_ Thermal disconnector

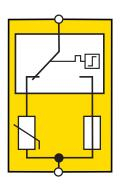


45



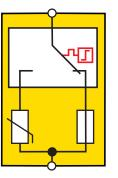
BSPH3600YPV(R) BSPH31000YPV(R) BSPH31200YPV(R)

## Short-circuit interrupting technology

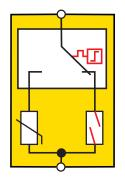


1. Normal operating

2. Short circuit activates thermal disconnector



3. Arc extinguishes and current is switched to the internal fuse



4. Fuse opens for safe electrical isolation

state

# Ordering information:

Nominal system voltage		600Vdc	1000Vdc	1200Vdc	
Catalog numbers (base + modules)	W/O remote signaling	BSPH3600YPV	BSPH31000YPV	BSPH31200YPV	
	W/ remote signaling	BSPH3600YPVR	BSPH31000YPVR	BSPH31200YPVR	
Replacement modules	Outer (2 modules installed)	BPH300YPV	BPH500YPV	BPH600YPV	
	Center (1 module installed)	BPM300YPV	BPM500YPV	BPM600YPV	
Specifications					
Nominal PV system voltage		600V	1000V	1200V	
MCOV [UCPV]		700Vdc	1170Vdc	1200Vdc	
Max system discharge current (8/20µs) [I <sub>max</sub> ]		40kA	40kA	30kA	
Voltage protection level	[U <sub>P</sub> ]	≤2.5kV	≤4.0kV	≤4.5kV	
	at 5kA [U <sub>P</sub> ]	≤2.0kV	≤3.5kV	≤4.0kV	
Integrated fuse breaking capacity/inte	errupting rating	30kA / 1000Vdc	30kA / 1000Vdc	30kA / 1200Vdc	
Technology			Short-circuit interruption (SCI) overcurrent protection		
Operating temperature range [TU]		-40°C to +80°C			
Nominal discharge current (8/20 $\mu$ s) [(DC+/DC-)> PE] [I <sub>n</sub> ]		12.5kA			
Response time [t <sub>A</sub> ]		≤25ns			
Operating state/fault indication		Green (good) / Red (replace)			
Cross-sectional area:	Min	60/75°C 1.5mm <sup>2</sup> / 14AWG solid/flexible			
	Max	60/75°C 35mm² / 2AWG stranded / 25mm² / 4AWG flexible			
Mounting		35mm DIN-Rail per EN 60715			
Enclosure material		UL 94V0 Thermoplastic			
Degree of protection		IP20			
Capacity		3 Modules, DIN 43880			
Agency information:	UL	UL 1449 4th Edition (Type 2)*			
	IEC	IEC 61643-11 Type 2, IEC 61643-1 Class II			
Product warranty		Five Years**			
Remote contact signaling					
Contact signaling type		Changeover contact			
Switching capacity volts/amps	AC	250V / 0.1A			
	DC	250V / 0.1A; 125V / 0.2A; 75V / 0.5A			
Conductor ratings and cross-sectional area		60/75°C Max. 1.5mm² / 14AWG solid/flexible			
Ordering information		Order from catalog numbers above			

\* Does not apply to 1200Vdc.
\*\* See Eaton Bussmann SPD Limited Warranty Statement (3A1502) for details at www.cooperbussmann.com/surge.