

TINA3-W

~40° wide beam optimized for CREE XP-E. Assembly with holder, installation tape and location pins.

SPECIFICATION:

Dimensions	Ø 16.1 mm
Height	6.9 mm
Fastening	tape, pin
ROHS compliant	yes 🕕



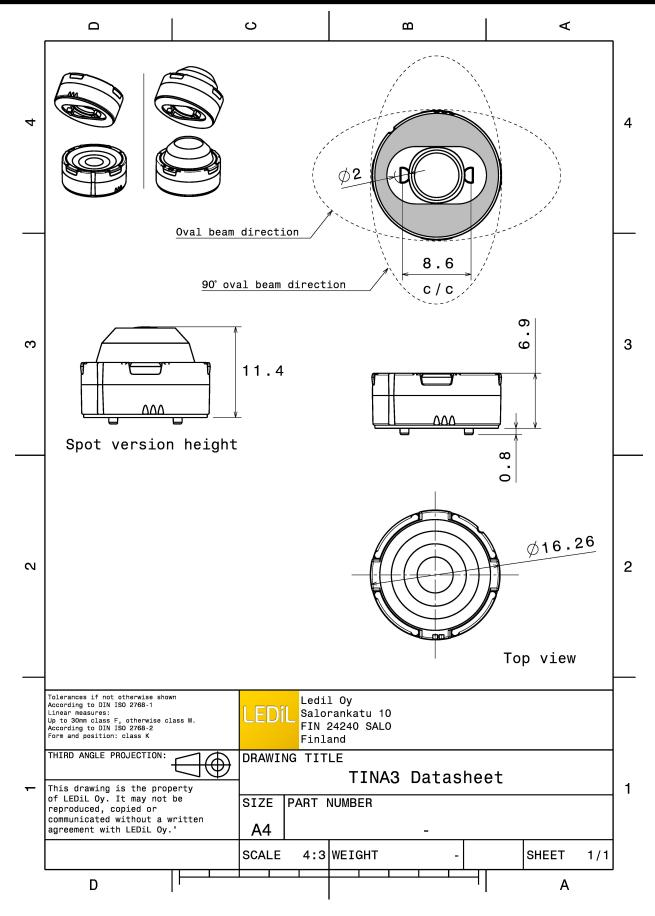
MATERIALS:

Component	Туре	Material	Colour	Finish
TINA3-W	Single lens	PMMA	clear	
TINA3-HLD-PIN-TAPE-XP	Holder	PC	white	
TINA-TAPE3	Tape	Acrylic foam	black	

ORDERING INFORMATION:

Component		Qty in box	MOQ	MPQ	Box weight (kg)
FA11824_TINA3-W	Single lens	2016	288	288	3.2
» Box size:					





See also our general installation guide: www.ledil.com/installation_guide

Published: 16/11/2018



OPTICAL RESULTS (MEASURED):

CREE -

LED XB-D
FWHM / FWTM 40.0° / 64.0°
Efficiency 91 %
Peak intensity 1.5 cd/lm
LEDs/each optic 1
Light colour White
Required components:

CREE \$

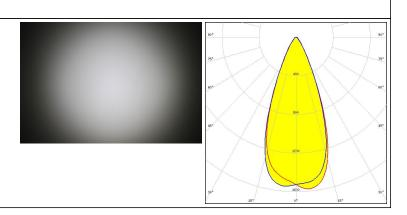
LED XP-E
FWHM / FWTM 41.0° / 60.0°
Efficiency 93 %
Peak intensity 1.8 cd/lm
LEDs/each optic 1
Light colour White
Required components:

CREE -

LED XP-G
FWHM / FWTM 32.0° / 64.0°
Efficiency 93 %
Peak intensity 1.5 cd/lm
LEDs/each optic 1
Light colour White
Required components:

CREE -

LED XP-L HI
FWHM / FWTM 43.0° / 68.0°
Efficiency 91 %
Peak intensity 1.6 cd/lm
LEDs/each optic 1
Light colour White
Required components:





OPTICAL RESULTS (MEASURED):

MUMILEDS

LED LUXEON A
FWHM / FWTM 44.0° / 72.0°
Efficiency 90 %
Peak intensity 1.4 cd/lm
LEDs/each optic 1
Light colour White
Required components:



MUMILEDS

LED LUXEON Rebel
FWHM / FWTM 38.0° / 62.0°
Efficiency 83 %
Peak intensity 1.7 cd/lm
LEDs/each optic 1
Light colour White
Required components:

MATERIAL PROPERTY OF THE PROP

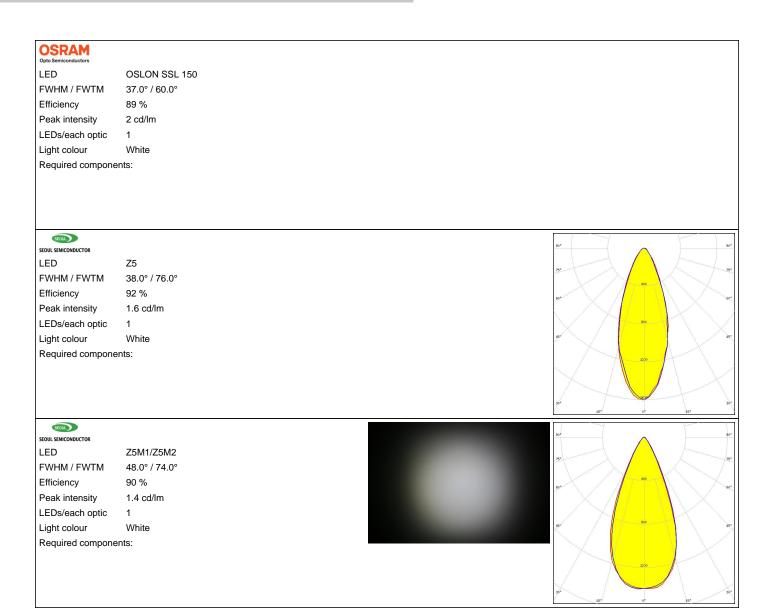
LED LUXEON Rebel ES
FWHM / FWTM 45.0° / 68.0°
Efficiency 91 %
Peak intensity 1.3 cd/lm
LEDs/each optic 1
Light colour White
Required components:

WNICHIA

LED NVSxx19A
FWHM / FWTM 41.0° / 68.0°
Efficiency 93 %
Peak intensity 1.4 cd/lm
LEDs/each optic 1
Light colour White
Required components:



OPTICAL RESULTS (MEASURED):



Published: 16/11/2018

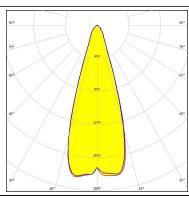


OPTICAL RESULTS (SIMULATED):

WNICHIA

LED NCSxE17A FWHM / FWTM 36.0° / 58.0° Efficiency 81 % Peak intensity 1.9 cd/lm LEDs/each optic Light colour White

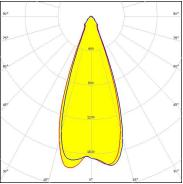
Required components:



WNICHIA

LED NCSxx19A FWHM / FWTM 39.0° / 56.0° Efficiency 91 % Peak intensity 1.8 cd/lm LEDs/each optic 1 White Light colour

Required components:

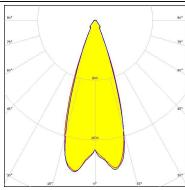


OSRAM Opto Semiconductors

LED SYNIOS S2222 FWHM / FWTM $38.0 + 36.0^{\circ} / 54.0^{\circ}$

Efficiency 96 % Peak intensity 2 cd/lm LEDs/each optic Light colour White

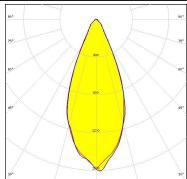
Required components:



SEOUL SEOUL SEMICONDUCTOR

LED Z8Y22P FWHM / FWTM 42.0° 94 % Efficiency Peak intensity 1.6 cd/lm LEDs/each optic White Light colour

Required components:



Published: 16/11/2018