PRODUCT DATASHEET CS14055_STRADA-IP-2X6-T2

STRADA-IP-2X6-T2

IESNA Type II (medium) beam applicable for European P-class standard pedestrian lighting and M-class roads

SPECIFICATION:

Dimensions 71.4 x 173.0 mm Height 9.2 mm Fastening screw Ingress protection classes **IP67 ROHS** compliant yes 🕕



MATERIALS:

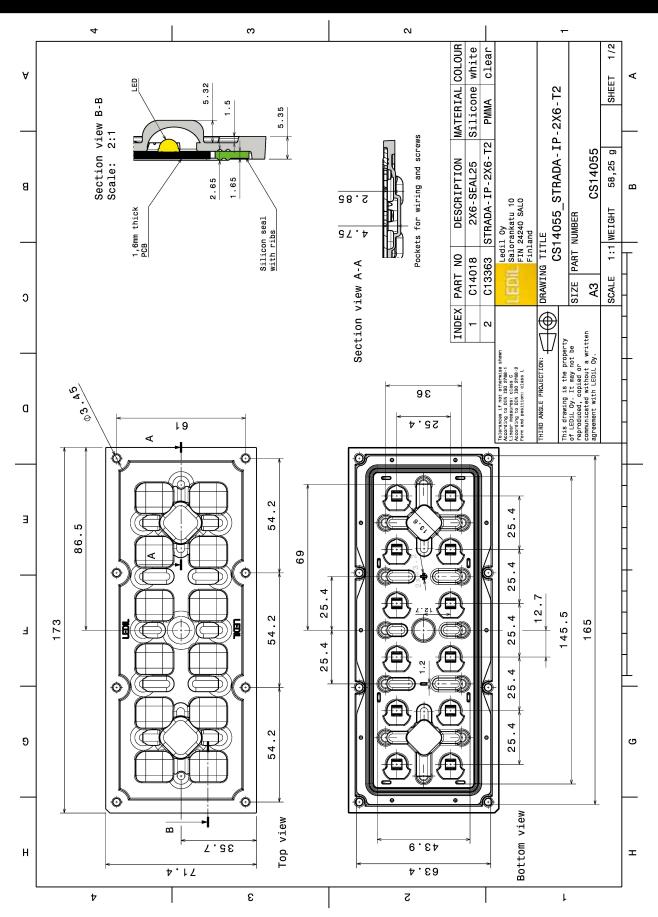
Component	Туре	Material	Colour	Finish
STRADA-IP-2X6-T2	Multi-lens	PMMA	clear	
2X6-SEAL25	Seal	Silicone	white	

ORDERING INFORMATION:

Component		Qty in box	MOQ	MPQ	Box weight (kg)
CS14055_STRADA-IP-2X6-T2	Multi-lens	120	40	40	8.1
» Box size: 476 x 273 x 247 mm					



PRODUCT DATASHEET CS14055_STRADA-IP-2X6-T2



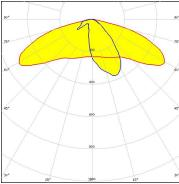
See also our general installation guide: www.ledil.com/installation_guide





LED Bridgelux SMD 5050

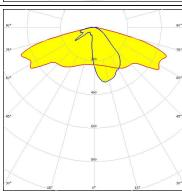
 $\mathsf{FWHM}\,/\,\mathsf{FWTM}$ Asymmetric Efficiency 94 % Peak intensity 0.7 cd/lm LEDs/each optic Light colour White Required components:



COMET

LED QUICK FLUX 2x6 LED XG xxx G7+

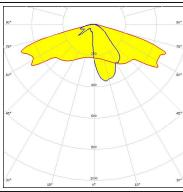
FWHM / FWTM Asymmetric Efficiency 94 % Peak intensity 0.9 cd/lm LEDs/each optic 1 White Light colour Required components:



CONT

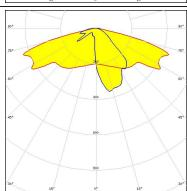
LED QUICK FLUX 2x6 LED XT xxx G5

FWHM / FWTM Asymmetric Efficiency 94 % Peak intensity 1.1 cd/lm LEDs/each optic Light colour White Required components:



CREE -

XP-G FWHM / FWTM Asymmetric 94 % Efficiency Peak intensity 1 cd/lm LEDs/each optic White Light colour Required components:







LED XP-G2

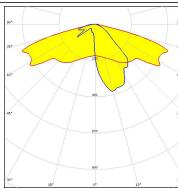
 $\mathsf{FWHM}\,/\,\mathsf{FWTM}$ Asymmetric Efficiency 94 %

Peak intensity 1 cd/lm

LEDs/each optic

Light colour White

Required components:



CREE &

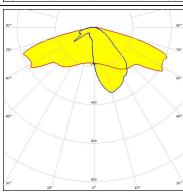
LED XP-G3

FWHM / FWTM Asymmetric

Efficiency 94 % Peak intensity 0.9 cd/lm

LEDs/each optic 1 White Light colour

Required components:



CREE +

LED XP-L HD

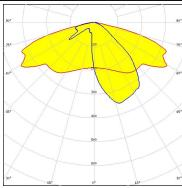
 $\mathsf{FWHM}\,/\,\mathsf{FWTM}$ Asymmetric

Efficiency 94 % 0.8 cd/lm

Peak intensity

LEDs/each optic Light colour White

Required components:



CREE \$

XP-L2

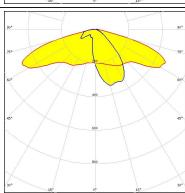
FWHM / FWTM Asymmetric

94 % Efficiency Peak intensity 0.7 cd/lm

LEDs/each optic

White Light colour

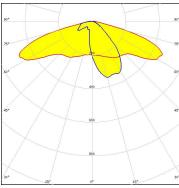
Required components:





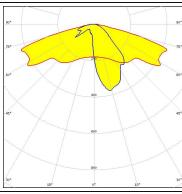


XP-L2 $\mathsf{FWHM}\,/\,\mathsf{FWTM}$ Asymmetric Efficiency 94 % Peak intensity 0.8 cd/lm LEDs/each optic Light colour White Required components:



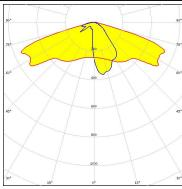
CREE &

LED XT-E FWHM / FWTM Asymmetric Efficiency 94 % Peak intensity 1 cd/lm LEDs/each optic 1 White Light colour Required components:



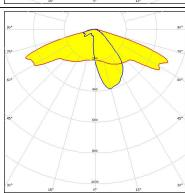
CREE \$

LED XT-E HE $\mathsf{FWHM}\,/\,\mathsf{FWTM}$ Asymmetric Efficiency 94 % Peak intensity 1 cd/lm LEDs/each optic Light colour White Required components:



ELECTRIO DEM LED & HEATSING COMPANY

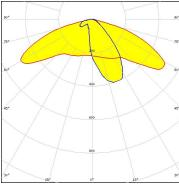
LED EHP-2x6-IP-3535 FWHM / FWTM Asymmetric Efficiency 94 % Peak intensity 1 cd/lm LEDs/each optic White Light colour Required components:







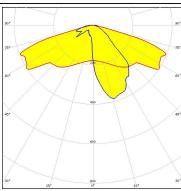
LED EHP-2x6-IP-5050
FWHM / FWTM Asymmetric
Efficiency 96 %
Peak intensity 0.8 cd/lm
LEDs/each optic 1
Light colour White



MUMILEDS

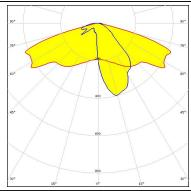
Required components:

LED LUXEON R
FWHM / FWTM Asymmetric
Efficiency 94 %
Peak intensity 1 cd/lm
LEDs/each optic 1
Light colour White
Required components:



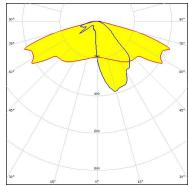
DESCRIPTION LUMILEDS

LED LUXEON Rebel ES
FWHM / FWTM Asymmetric
Efficiency 94 %
Peak intensity 1 cd/lm
LEDs/each optic 1
Light colour White
Required components:



DESCRIPTION LUMILEDS

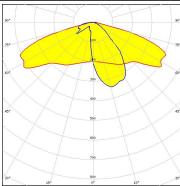
LED LUXEON T
FWHM / FWTM Asymmetric
Efficiency 94 %
Peak intensity 1 cd/lm
LEDs/each optic 1
Light colour White
Required components:







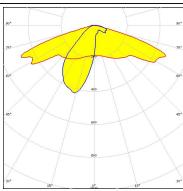
LUXEON V LED $\mathsf{FWHM}\,/\,\mathsf{FWTM}$ Asymmetric Efficiency 92 % Peak intensity 0.8 cd/lm LEDs/each optic Light colour White



LUMILEDS

Required components:

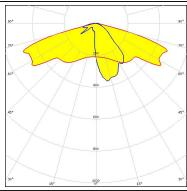
LED LUXEON V2 FWHM / FWTM Asymmetric Efficiency 96 % Peak intensity 1.1 cd/lm LEDs/each optic 1 White Light colour Required components:



LUMILEDS

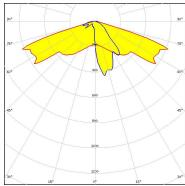
LED LUXEON XR-TX (L2T0-xxxx012M0000)

 $\mathsf{FWHM}\,/\,\mathsf{FWTM}$ Asymmetric Efficiency 94 % Peak intensity 1.1 cd/lm LEDs/each optic Light colour White Required components:

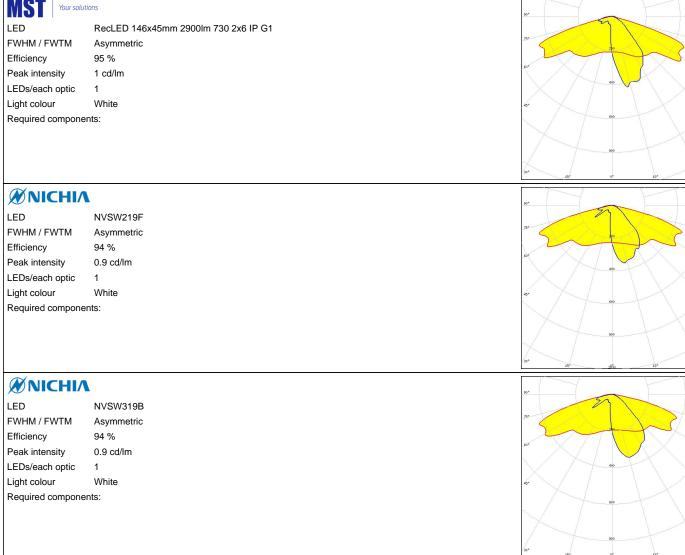


LUMILEDS

LED LUXEON Z ES FWHM / FWTM Asymmetric Efficiency 94 % Peak intensity 1.6 cd/lm LEDs/each optic White Light colour Required components:



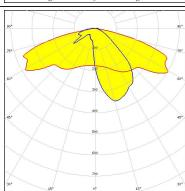






WNICHIA

Peak intensity 0.8 cd/lm
LEDs/each optic 1
Light colour White
Required components:

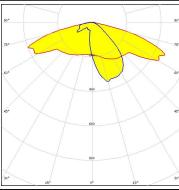




WNICHIA

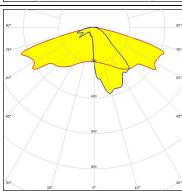
Required components:

LED NVSW519A FWHM / FWTM Asymmetric Efficiency 96 % Peak intensity 0.9 cd/lm LEDs/each optic Light colour White



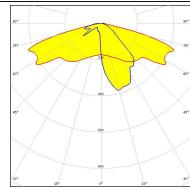
OSRAM

OSLON Square PC LED FWHM / FWTM Asymmetric Efficiency 94 % Peak intensity 1 cd/lm LEDs/each optic 1 White Light colour Required components:



LED Fortimo FastFlex LED 2x6 DP G4

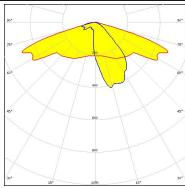
FWHM / FWTM Asymmetric Efficiency 94 % Peak intensity 1 cd/lm LEDs/each optic Light colour White Required components:



PHILIPS

Fortimo FastFlex LED 2x6 DP G5

FWHM / FWTM Asymmetric Efficiency 96 % Peak intensity 1 cd/lm LEDs/each optic White Light colour Required components:

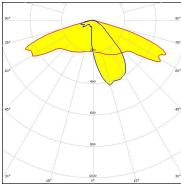




SAMSUNG

HiLOM RH12 (LH351C)

 $\mathsf{FWHM}\,/\,\mathsf{FWTM}$ Asymmetric Efficiency 94 % Peak intensity 1.1 cd/lm LEDs/each optic Light colour White

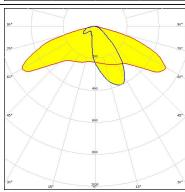


SAMSUNG

Required components:

HiLOM RM12 ZP (LH502C) LED

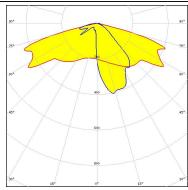
FWHM / FWTM Asymmetric Efficiency 95 % Peak intensity 0.7 cd/lm LEDs/each optic 1 White Light colour Required components:



SAMSUNG

LED LH351Z FWHM / FWTM Asymmetric Efficiency 94 % Peak intensity 1.1 cd/lm

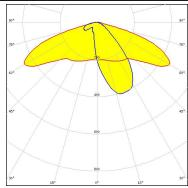
LEDs/each optic Light colour White Required components:



SCIOLUX

LED BALAM-VP-5250-750-36

FWHM / FWTM Asymmetric Efficiency 96 % Peak intensity 0.9 cd/lm LEDs/each optic White Light colour Required components:

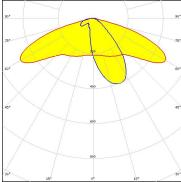






LED BALAMEC-VE-5700-740-36

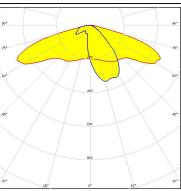
FWHM / FWTM Asymmetric
Efficiency 96 %
Peak intensity 0.8 cd/lm
LEDs/each optic 1
Light colour White
Required components:



SCIOLUX

LED ROY-S26XPL2 (XP-L2)

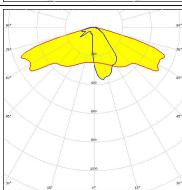
FWHM / FWTM Asymmetric
Efficiency 94 %
Peak intensity 0.8 cd/lm
LEDs/each optic 1
Light colour White
Required components:



SCIOLUX

LED XLE-S22C4XTEHE (XT-E HE)

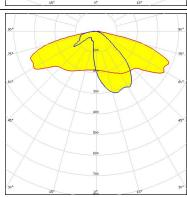
FWHM / FWTM Asymmetric
Efficiency 94 %
Peak intensity 1 cd/lm
LEDs/each optic 1
Light colour White
Required components:



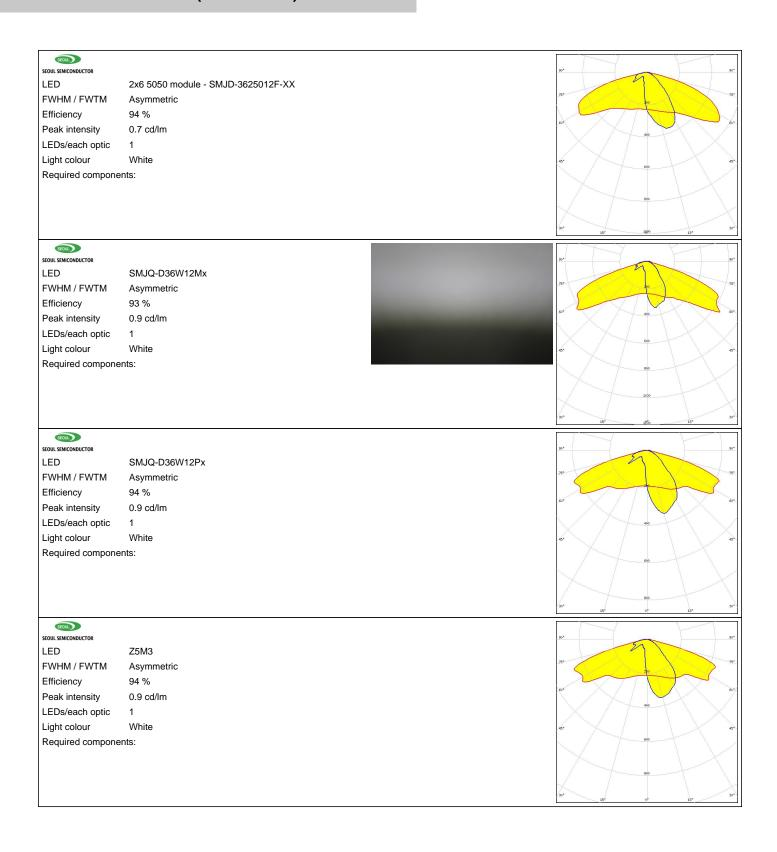
SCIOLUX

LED XLE-S26XHP35 (XHP35 HD)

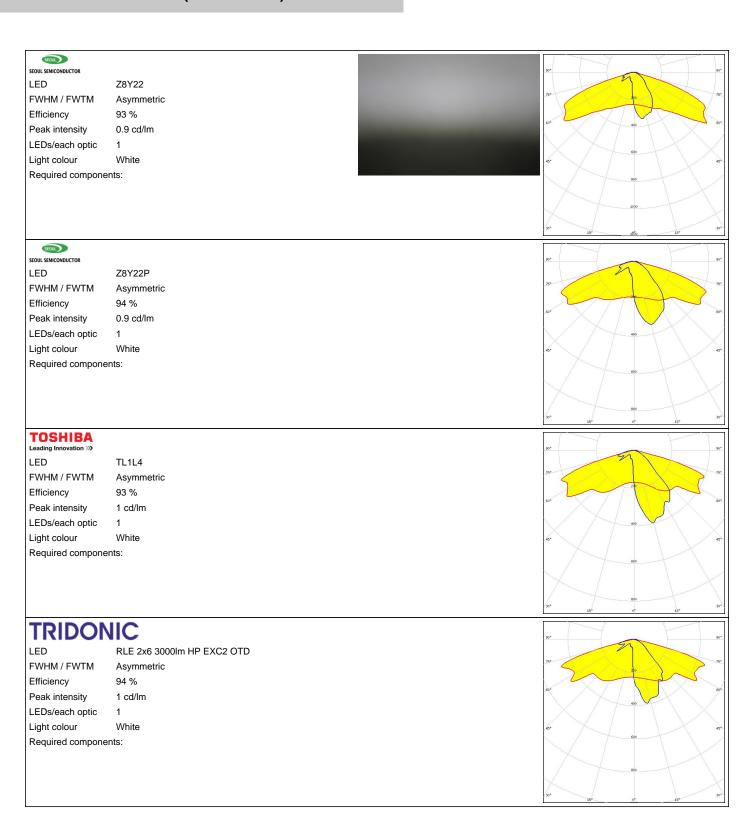
FWHM / FWTM Asymmetric
Efficiency 94 %
Peak intensity 0.7 cd/lm
LEDs/each optic 1
Light colour White
Required components:











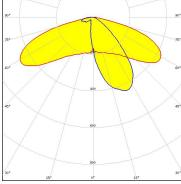




LED

J Series 5050B 6V K Class

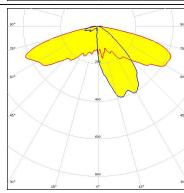
FWHM / FWTM Asymmetric
Efficiency 93 %
Peak intensity 0.6 cd/lm
LEDs/each optic 1
Light colour White
Required components:



CREE &

LED XHP35 HD
FWHM / FWTM Asymmetric
Efficiency 88 %
Peak intensity 0.7 cd/lm
LEDs/each optic 1
Light colour White

Required components:



CREE -

LED XHP35 HI
FWHM / FWTM Asymmetric
Efficiency 90 %
Peak intensity 0.7 cd/lm
LEDs/each optic 1
Light colour White
Required components:

CREE \$

LED XP-G2 HE
FWHM / FWTM Asymmetric
Efficiency 92 %
Peak intensity 0.7 cd/lm
LEDs/each optic 1
Light colour White
Required components:

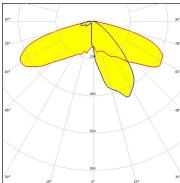




LED LUXEON 5050 Round LES

FWHM / FWTM Asymmetric
Efficiency 90 %
Peak intensity 0.6 cd/lm
LEDs/each optic 1
Light colour White



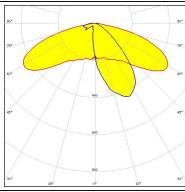


MILEDS

LED LUXEON 5050 Square LES

FWHM / FWTM Asymmetric
Efficiency 94 %
Peak intensity 0.6 cd/lm
LEDs/each optic 1
Light colour White

Required components:



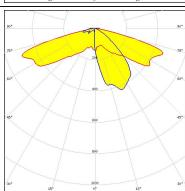
MUMILEDS

LED LUXEON TX
FWHM / FWTM Asymmetric
Efficiency 88 %
Peak intensity 0.7 cd/lm
LEDs/each optic 1

White

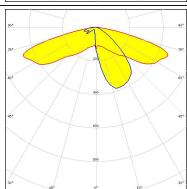
Required components:

Light colour



WNICHIA

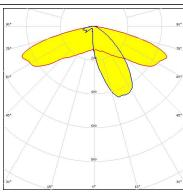
LED NF3W585AR
FWHM / FWTM Asymmetric
Efficiency 90 %
Peak intensity 0.7 cd/lm
LEDs/each optic 1
Light colour White
Required components:





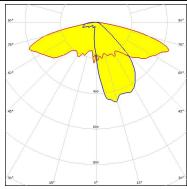


LED NV4WB35AM
FWHM / FWTM Asymmetric
Efficiency 94 %
Peak intensity 0.7 cd/lm
LEDs/each optic 1
Light colour White
Required components:



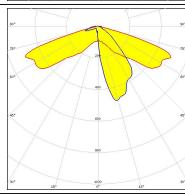
WNICHIA

LED NVSW219D
FWHM / FWTM Asymmetric
Efficiency 94 %
LEDs/each optic 1
Light colour White
Required components:



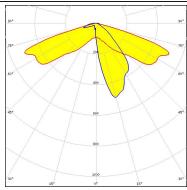
WNICHIA

LED NVSxE21A
FWHM / FWTM Asymmetric
Efficiency 91 %
Peak intensity 0.9 cd/lm
LEDs/each optic 1
Light colour White
Required components:



WNICHIA

LED NVSxE21A
FWHM / FWTM Asymmetric
Efficiency 91 %
Peak intensity 0.9 cd/lm
LEDs/each optic 1
Light colour White
Required components:



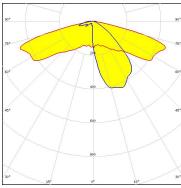
PRODUCT DATASHEET CS14055_STRADA-IP-2X6-T2

OPTICAL RESULTS (SIMULATED):

LED PrevaLED Brick HP IP 2x6

 $\mathsf{FWHM}\,/\,\mathsf{FWTM}$ Asymmetric Efficiency 93 % Peak intensity 0.7 cd/lm LEDs/each optic Light colour White

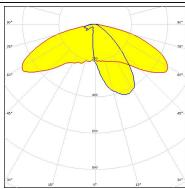
Required components:



OSRAM

LED Duris S8 FWHM / FWTM Asymmetric Efficiency 94 % Peak intensity 0.6 cd/lm LEDs/each optic 1 White Light colour

Required components:

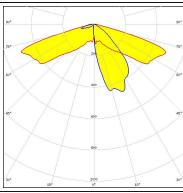


OSRAM Opto Semiconductors

LED OSCONIQ P 3737 (2W version)

FWHM / FWTM Asymmetric Efficiency 90 % Peak intensity 0.8 cd/lm LEDs/each optic 1 Light colour White

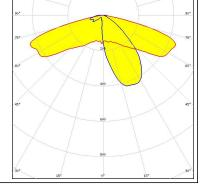
Required components:



OSRAM

LED OSCONIQ P 3737 (3W version)

FWHM / FWTM Asymmetric 93 % Efficiency Peak intensity 0.7 cd/lm LEDs/each optic White Light colour Required components:



PRODUCT DATASHEET CS14055_STRADA-IP-2X6-T2

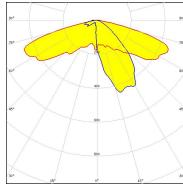
OPTICAL RESULTS (SIMULATED):

OSRAM

LED OSCONIQ P 3737 (3W version)

FWHM / FWTM Asymmetric
Efficiency 93 %
Peak intensity 0.7 cd/lm
LEDs/each optic 1
Light colour White

Required components:



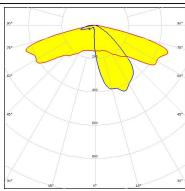
OSRAM

Opto Semiconductor

LED OSLON Square CSSRM2/CSSRM3

FWHM / FWTM Asymmetric
Efficiency 93 %
Peak intensity 0.7 cd/lm
LEDs/each optic 1
Light colour White

Required components:

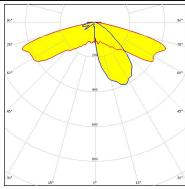


PHILIPS

LED Fortimo FastFlex LED 2x6 DPX G4

FWHM / FWTM Asymmetric
Efficiency 88 %
Peak intensity 0.8 cd/lm
LEDs/each optic 1
Light colour White

Required components:

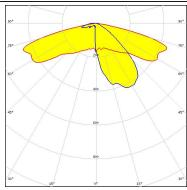


SAMSUNG

LED LH351C
FWHM / FWTM Asymmetric
Efficiency 94 %
Peak intensity 0.7 cd/lm

LEDs/each optic 1
Light colour White

Required components:



SAMSUNG

LED FWHM / FWTM

LH351D Asymmetric

Efficiency

93 %

Peak intensity

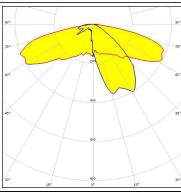
0.6 cd/lm

LEDs/each optic

White

Light colour

Required components:



SAMSUNG

LED

LH502D

FWHM / FWTM Efficiency Asymmetric

Peak intensity

94 % 0.6 cd/lm

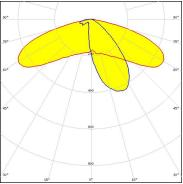
LEDs/each optic

1

Light colour

White

Required components:



SEOUL SEMICONDUCTOR

LED

Acrich MJT 4040

FWHM / FWTM

Asymmetric

Efficiency

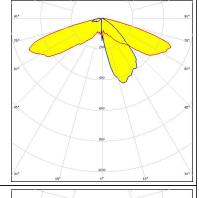
91 %

Peak intensity

0.9 cd/lm

LEDs/each optic Light colour 1 White

Required components:



SEOUL SEMICONDUCTOR

LED

SEOUL DC 3030C

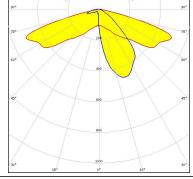
FWHM / FWTM Efficiency Asymmetric

Peak intensity

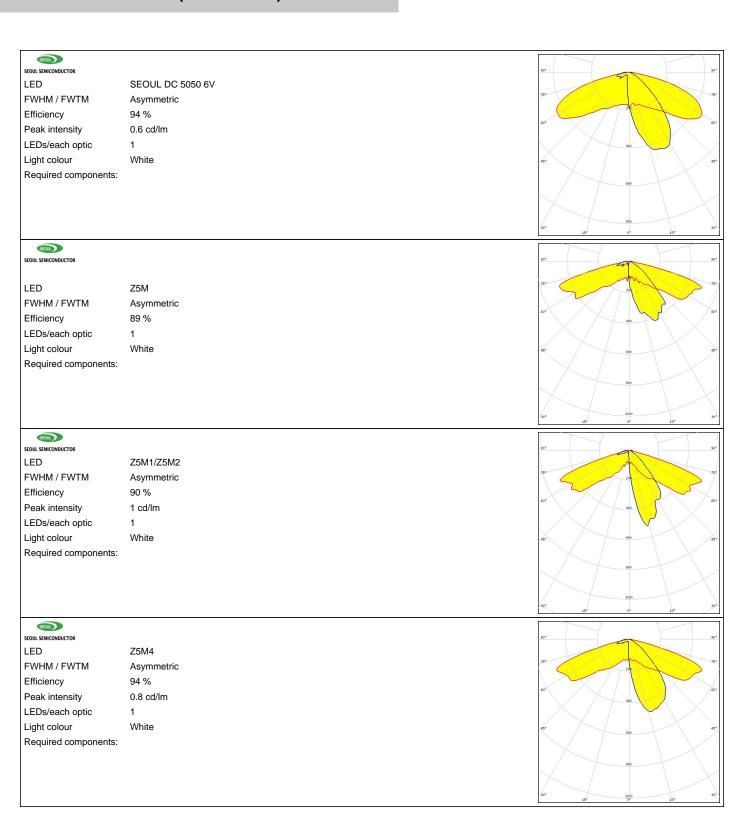
94 % 0.8 cd/lm

LEDs/each optic Light colour 1 White

Required components:







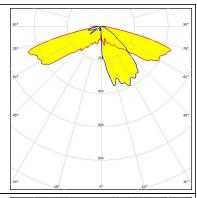


TOSHIBA

Leading innovation

LED TL1L2
FWHM / FWTM Asymmetric
Efficiency 88 %
Peak intensity 0.9 cd/lm
LEDs/each optic 1
Light colour White

Required components:



TOSHIBA

Leading Innovation

LED TL1L3
FWHM / FWTM Asymmetric
Efficiency 86 %
Peak intensity 0.6 cd/lm
LEDs/each optic 1
Light colour White
Required components: