



HiPerFRED²

 V_{RRM} 300 V

I_{FAV} 10 A

35 ns

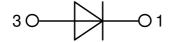
High Performance Fast Recovery Diode Low Loss and Soft Recovery Single Diode

Part number

DPG10I300PA



Backside: cathode



Features / Advantages:

- Planar passivated chips
- Very low leakage current • Very short recovery time
- Improved thermal behaviour
- Very low Irm-values • Very soft recovery behaviour
- Avalanche voltage rated for reliable operation
- Soft reverse recovery for low EMI/RFI
- Low Irm reduces:
 - Power dissipation within the diode
 - Turn-on loss in the commutating switch

Applications:

- Antiparallel diode for high frequency switching devices
- Antisaturation diode
- Snubber diode
- Free wheeling diode
- Rectifiers in switch mode power supplies (SMPS)
- Uninterruptible power supplies (UPS)

Package: TO-220

- Industry standard outline
- RoHS compliant
- Epoxy meets UL 94V-0

Disclaimer Notice

Information furnished is believed to be accurate and reliable. However, users should independently evaluate the suitability of and test each product selected for their own applications. Littelfuse products are not designed for, and may not be used in, all applications. Read complete Disclaimer Notice at www.littelfuse.com/disclaimer-electronics.



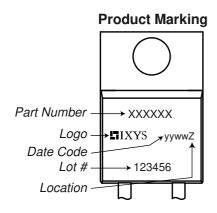


Fast Diode					Ratings		
Symbol	Definition	Conditions		min.	typ.	max.	Unit
V _{RSM}	max. non-repetitive reverse blockii	ng voltage	$T_{VJ} = 25^{\circ}C$			300	V
V _{RRM}	max. repetitive reverse blocking vo	oltage	$T_{VJ} = 25^{\circ}C$			300	V
I _R	reverse current, drain current	$V_R = 300 \text{ V}$	$T_{VJ} = 25^{\circ}C$			1	μΑ
		$V_R = 300 V$	$T_{VJ} = 150$ °C			0.06	mΑ
V _F	forward voltage drop	I _F = 10 A	$T_{VJ} = 25^{\circ}C$			1.27	V
		$I_F = 20 A$				1.45	٧
		I _F = 10 A	T _{VJ} = 150°C			0.98	٧
		$I_F = 20 A$				1.17	٧
I FAV	average forward current	T _C = 150°C	T _{vJ} = 175°C			10	Α
		rectangular d = 0.5					
V _{F0}	threshold voltage	devilation and a	T _{VJ} = 175°C			0.74	٧
\mathbf{r}_{F}	slope resistance	ss calculation only				17.7	mΩ
R _{thJC}	thermal resistance junction to case	;				2.3	K/W
R _{thCH}	thermal resistance case to heatsin	k			0.5		K/W
P _{tot}	total power dissipation		$T_C = 25^{\circ}C$			65	W
I _{FSM}	max. forward surge current	$t = 10 \text{ ms}$; (50 Hz), sine; $V_R = 0 \text{ V}$	$T_{VJ} = 45^{\circ}C$			140	Α
CJ	junction capacitance	$V_R = 150 \text{V}$ f = 1 MHz	$T_{VJ} = 25^{\circ}C$		15		pF
I _{RM}	max. reverse recovery current		T _{VJ} = 25 °C		3		Α
		$I_F = 10 \text{ A}; V_R = 200 \text{ V}$	$T_{VJ} = 125$ °C		5.5		Α
t _{rr}	reverse recovery time	$\begin{cases} I_F = 10 \text{ A}; V_R = 200 \text{ V} \\ -\text{di}_F / \text{dt} = 200 \text{ A} / \mu \text{s} \end{cases}$	$T_{VJ} = 25 ^{\circ}C$		35		ns
)	1	$T_{VJ} = 125$ °C		45		ns





Package TO-220				Ratings			
Symbol	Definition	Conditions	min.	typ.	max.	Unit	
I _{RMS}	RMS current	per terminal			35	Α	
T _{VJ}	virtual junction temperature		-55		175	°C	
T _{op}	operation temperature		-55		150	°C	
T _{stg}	storage temperature		-55		150	°C	
Weight				2		g	
M _D	mounting torque		0.4		0.6	Nm	
F _c	mounting force with clip		20		60	Ν	



Part description

D = Diode

P = HiPerFRED

G = extreme fast

10 = Current Rating [A]

I = Single Diode

300 = Reverse Voltage [V]

PA = TO-220AC (2)

Or	dering	Ordering Number	Marking on Product	Delivery Mode	Quantity	Code No.
Sta	andard	DPG10l300PA	DPG10l300PA	Tube	50	506640

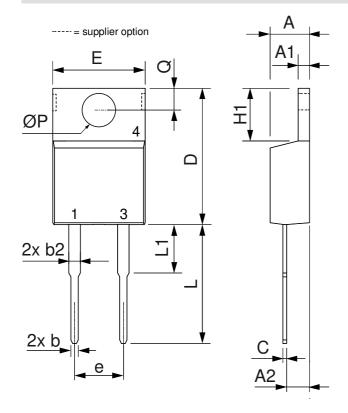
Similar Part	Package	Voltage class
DPG10IM300UC	TO-252AA (DPak)	300

Equivalent Circuits for Simulation			* on die level	$T_{VJ} = 175^{\circ}C$
$I \rightarrow V_0$)—[R ₀]-	Fast Diode		
V _{0 max}	threshold voltage	0.74		V
R_{0max}	slope resistance *	14.5		$m\Omega$





Outlines TO-220



Dim.	Millimeter		Inches	
	Min.	Max.	Min.	Max.
Α	4.32	4.82	0.170	0.190
A1	1.14	1.39	0.045	0.055
A2	2.29	2.79	0.090	0.110
b	0.64	1.01	0.025	0.040
b2	1.15	1.65	0.045	0.065
С	0.35	0.56	0.014	0.022
D	14.73	16.00	0.580	0.630
E	9.91	10.66	0.390	0.420
е	5.08	BSC	0.200	BSC
H1	5.85	6.85	0.230	0.270
L	12.70	13.97	0.500	0.550
L1	2.79	5.84	0.110	0.230
ØP	3.54	4.08	0.139	0.161
Q	2.54	3.18	0.100	0.125

