
Honeywell



Humidity Sensors



DESCRIPTION

The HIH-40104020/4021 Series Humidity Sensors are designed specifically for high volume OEM (Original Equipment Manufacturer) users.

Direct input to a controller or other device is made possible by this sensor's near linear voltage output. With a typical current draw of only 200 μ A, the HIH-4010/4020/4021 Series is often ideally suited for low drain, battery operated systems.

Tight sensor interchangeability reduces or eliminates OEM production calibration costs. Individual sensor calibration data is available.

The HIH-4010/4020/4021 Series delivers instrumentationquality RH (Relative Humidity) sensing performance in a competitively priced, solderable SIP (Single In-line Package).

FEATURES

- Molded thermoset plastic housing
- Near linear voltage output vs %RH
- Laser trimmed interchangeability
- · Low power design
- Enhanced accuracy
- Fast response time
- Stable, low drift performance
- Chemically resistant

The HIH-4010 is an uncovered integrated humidity sensor, the HIH-4020 is a covered integrated circuit humidity sensor, and the HIH-4021 is a covered, condensation-resistant, integrated circuit humidity sensor. All three products are available in two lead space configurations.

The RH sensor is a laser trimmed, thermoset polymer capacitive sensing element with on-chip integrated signal conditioning.

The sensing element's multilayer construction provides excellent resistance to most application hazards such as wetting, dust, dirt, oils and common environmental chemicals. Both products are available in two lead spacing configurations, as well as with or without calibration and data printouts.

POTENTIAL APPLICATIONS

- Refrigeration equipment
- HVAC (Heating, Ventilation and Air Conditioning) equipment
- Medical equipment
- Drying
- Metrology
- Battery-powered systems
- OEM assemblies

HIH-4010/4020/4021 Series

TABLE 1. PERFORMANCE SPECIFICATIONS (At 5 Vdc supply and 25 °C [77 °F] unless otherwise noted.)

Minimum	Typical	Maximum	Unit	Specific Note
_	_	_	_	-
-5	-	5	% RH	_
-8	-	8	% RH	_
-3.5	-	+3.5	% RH	1
_	3	_	% RH	-
_	±0.5	_	% RH	-
_	-	70	ms	-
_	5	-	S	-
_	±1.2	-	% RH	2
_	±0.5		% RH	3
4	-	5.8	Vdc	4
_	200	500	μA	_
V _{out} =(V _{supply})(0.0062(sensor RH) + 0.16), typical at 25 °C				
True RH = (Sensor RH)/(1.0546 – 0.00216T), T in °C				
_	-4	_	mV/ºC	_
-40[-40]	See Figure 1.	85[185]	°C[°F]	-
0	See Figure 1.	100	% RH	5
0	See Figure 1.	100	% RH	5
0	See Figure 1.	100	% RH	_
-50[-58]	_	125[257]	°C[°F]	_
	See Figure 2.		% RH	5
	$\begin{array}{c} - \\ -5 \\ -8 \\ -3.5 \\ - \\ - \\ - \\ - \\ - \\ - \\ - \\ - \\ - \\ $	$\begin{array}{c ccccccccccccccccccccccccccccccccccc$	$\begin{array}{c c c c c c c c c c c c c c c c c c c $	- - - - -5 - 5 % RH -8 - 8 % RH -3.5 - +3.5 % RH - 3 - % RH - - 70 ms - - 70 ms - 5 - % RH - - 70 ms - 5 - % RH - - % RH - 5 - % RH - - % RH - 58 - % RH - ±0.5 - % RH 4 - 5.8 Vdc - 200 500 µA V _{out} =(V _{supply})(0.0062(sensor RH) + 0.16), typical at 25 °C True RH = (Sensor RH)/(1.0546 - 0.00216T), T in °C - - - - mV/°C -40[-40] See Figure 1. 85[185]

Specific Notes:

- 1. For HIH-4010/20/21-003/004 catalog listings only.
- 2. Includes testing outside of recommended operating zone.
- 3. Includes testing for recommended operating zone only.
- 4. Device is calibrated at 5 Vdc and 25 °C.
- 5. Non-condensing environment. When liquid water falls on the humidity sensor die, output goes to a low rail condition indicating no humidity.

FACTORY CALIBRATION DATA

HIH-4010/4020/4021 Sensors may be ordered with a calibration and data printout. See Table 2 and the order guide on the back page.

TABLE 2. EXAMPLE DATA PRINTOUT

TABLE 2. EXAMPLE DATA PRINTOUT			
Model	HIH-4010-003		
Channel	92		
Wafer	030996M		
MRP	337313		
Calculated values at 5 V V _{our} at 0% RH V _{our} at 75.3% RH	0.958 V 3.268 V		
Linear output for 3.5% RH accuracy at 25 °C Zero offset Slope Sensor RH	0.958 V 30.680 mV/%RH (V _{ουτ} - zero offset)/slope (V _{ουτ} - 0.958)/0.0307		
Ratiometric response for 0% RH to 100% RH V _{our}	V _{SUPPLY} (0.1915 to 0.8130)		

General Notes:

- Sensor is ratiometric to supply voltage.
- Extended exposure to >90% RH causes a reversible shift of 3% RH.
- Sensor is light sensitive. For best performance, shield sensor from bright light.

For HIH-4010-001/002/003/004 catalog listings only.



For HIH-4020-001/002/003/004 and HIH-4021-001/002/003/ 004 catalog listings only.



Humidity Sensors

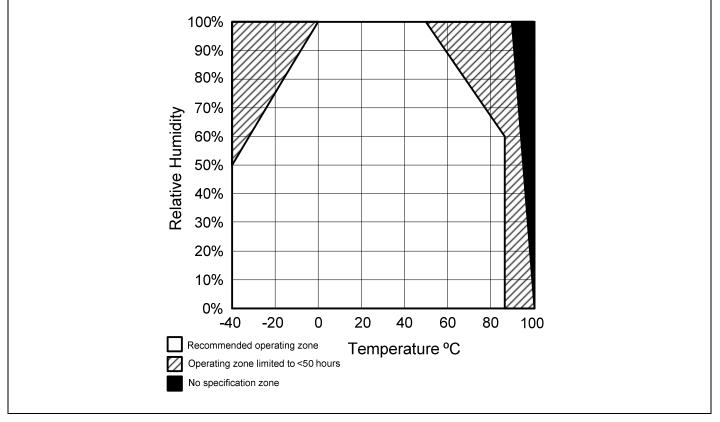
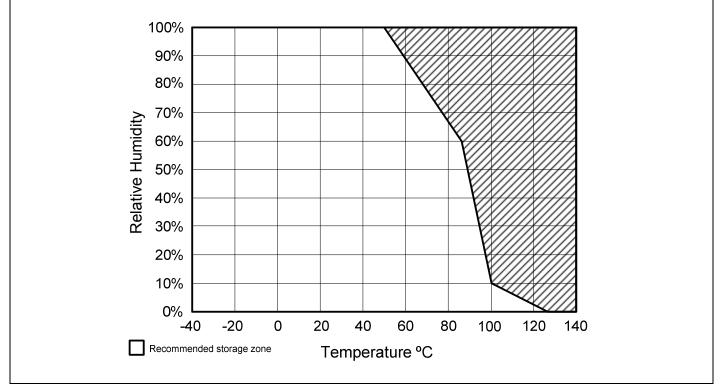


FIGURE 1. OPERATING ENVIRONMENT (Non-condensing environment for HIH-4010 and HIH-4020 catalog listings only.)

FIGURE 2. STORAGE ENVIRONMENT (Non-condensing environment for HIH-4010 and HIH-4020 catalog listings only.)



HIH-4010/4020/4021 Series

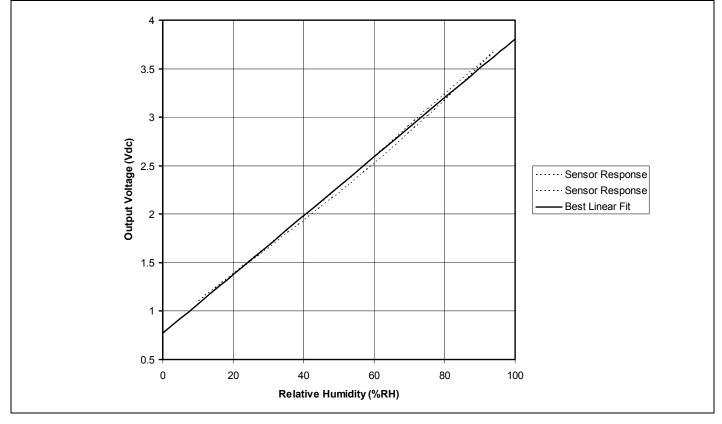
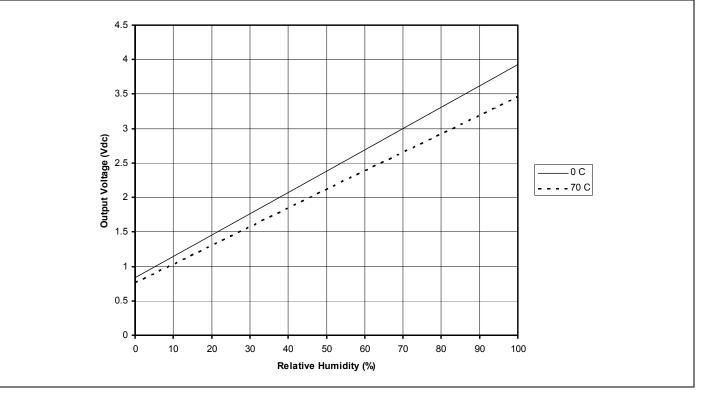


FIGURE 3. TYPICAL OUTPUT VOLTAGE VS RELATIVE HUMIDITY (At 25 °C and 5 V.)

FIGURE 4. TYPICAL OUTPUT VOLTAGE (BFSL) VS RELATIVE HUMIDITY (At 0 °C, 70 °C and 5 V.)



Humidity Sensors

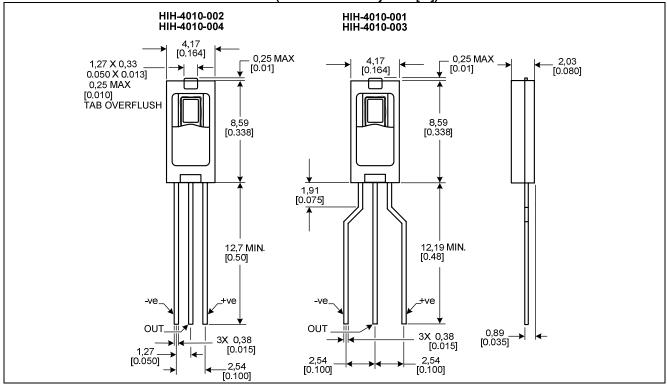
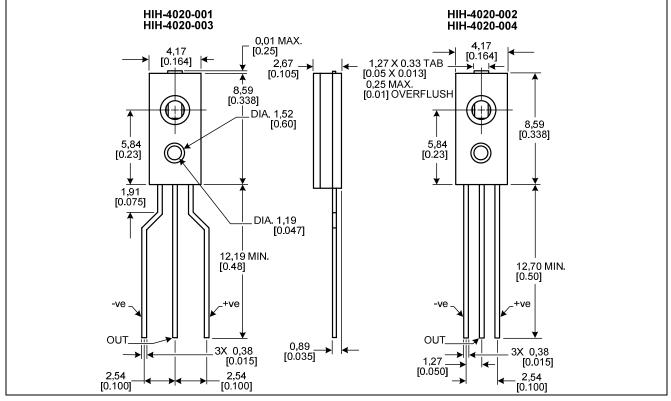


FIGURE 5. HIH-4010 MOUNTING DIMENSIONS (For reference only. mm/[in])





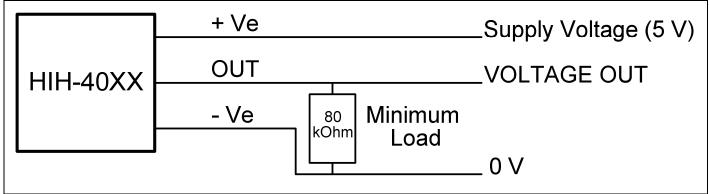
HIH-4010/4020/4021 Series

HIH-4021-001 HIH-4021-003 HIH-4021-002 HIH-4021-004 0,01 MAX. [0.25] 4,17 [0.164] 4,17 [0.164] (≻ 1,27 X 0.33 TAB ______ [0.05 X 0.013] 0,25 MAX. [0.01] OVERFLUSH 2,67 [0.105] ▲ 8,59 [0.338] FILTER L DIA. 1,52 +₳ ∮ 5,84 [0.23] 8,59 [0.338] Τ 5,84 [0.23] \bigcirc \bigcirc FILTER * 1,91 [0.075] 7 DIA. 1.19 [0.047] 12,19 MIN. [0.48] 12,70 MIN. [0.50] -ve .+ve ve -ve OUT OUT 0,89 _ [0.035] 3X 0,38 3X 0,38 [0.015] 1,27 |← [0.015] • [0.050] 2,54 [0.100] ____2,54 [0.100] _ 2,54 [0.100] ->

FIGURE 7. HIH-4021 MOUNTING DIMENSIONS (For reference only. mm/[in])

Humidity Sensors

FIGURE 8. TYPICAL APPLICATION CIRCUIT



ORDER GUIDE

Catalog Listing	Description
HIH-4010-001	Integrated circuit humidity sensor, 2,45 mm [0.100 in] lead pitch SIP
HIH-4010-002	Integrated circuit humidity sensor, 1.27 mm [0.050 in] lead pitch SIP
HIH-4010-003	Integrated circuit humidity sensor, 2,45 mm [0.100 in] lead pitch SIP, calibration and data printout
HIH-4010-004	Integrated circuit humidity sensor, 1.27 mm [0.050 in] lead pitch SIP, calibration and data printout
HIH-4020-001	Covered integrated circuit humidity sensor, 2,45 mm [0.100 in] lead pitch SIP
HIH-4020-002	Covered integrated circuit humidity sensor, 1.27 mm [0.050 in] lead pitch SIP
HIH-4020-003	Covered integrated circuit humidity sensor, 2,45 mm [0.100 in] lead pitch SIP, calibration and data printout
HIH-4020-004	Covered integrated circuit humidity sensor, 1.27 mm [0.050 in] lead pitch SIP, calibration and data printout
HIH-4021-001	Covered, filtered integrated circuit humidity sensor, 2,45 mm [0.100 in]lead pitch SIP
HIH-4021-002	Covered, filtered integrated circuit humidity sensor, 1.27 mm [0.050 in] lead pitch SIP
HIH-4021-003	Covered, filtered integrated circuit humidity sensor, 2,45 mm [0.100 in] lead pitch SIP, calibration and data printout
HIH-4021-004	Covered, filtered integrated circuit humidity sensor, 1.27 mm [0.050 in] lead pitch SIP, calibration and data printout

FURTHER HUMIDITY SENSOR INFORMATION

See the following associated literature at www.honeywell.com/sensing:

- Product installation instructions
- Application sheets:
 - Humidity Sensor Performance Characteristics
 - Humidity Sensor Theory and Behavior
 - Humidity Sensor Moisture and Psychrometrics
 - Thermoset Polymer-based Capacitive Sensors