

# Open Carrier Double-Balanced Mixer For Microwave Telecommunications

### Features

- LO & RF: 10.0 TO 15.0 GHz
- IF: DC TO 2.0 GHz
- LO DRIVE: +20 dBm (NOMINAL)
- MICROSTRIP INTERFACE

## Description

The MC2720 is a double balanced mixer, designed for use in military, commercial and test equipment applications. The design utilizes Schottky ring quad diodes and broadband soft dielectric and ferrite baluns to attain excellent performance. This mixer can also be used as a phase detector and/or bi-phase modulator since the IF port is DC coupled to the diodes. The use of high temperature solder and welded assembly processes used internally makes it ideal for use in manual, semi-automated assembly. Environmental screening available to MIL-STD-883, MIL-STD-202, or MIL-DTL-28837, consult factory.

# **Ordering Information**

Part Number	Package
MC2720	Open Carrier
Mc2720-2	Open Carrier

## Electrical Specifications: $Z_0 = 50\Omega$ Lo = +20 dBm (Downconverter application only)

Parameter	Parameter Test Conditions		Typical	Guaranteed	
		Units		+25°C	-54° to +85°C
SSB Conversion Loss (max) & SSB Noise Figure (max)	fR =10 to 15 GHz , fL = 10 to 15 GHz , fl = 0.01 to 1 GHz fR =10 to 15 GHz , fL = 10 to 15 GHz , fl = 0.01 to 2 GHz		5.6 6.0	7.0 8.5	7.5 9.0
Isolation, L to R (min)	fL = 10 to 15 GHz	dB	40	30	28
Isolation, L to I (min)	fL = 10 to 15 GHz	dB	35	22	20
Isolation, R to I (min)	fL = 10 to 15 GHz	dB	45		
1 dB Conversion Comp.	fL = +20 dBm	dBm	+13		
Input IP3	P3 fR1 = 11.5 GHz at -10 dBm, fR2 = 11.51 GHz at -10 dBm, fL = 12.5 GHz at +20 dBm		+24		

1

Rev. V2

Product Image

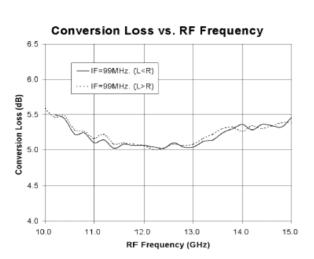
M/A-COM Technology Solutions Inc. (MACOM) and its affiliates reserve the right to make changes to the product(s) or information contained herein without notice. Visit www.macom.com for additional data sheets and product information.

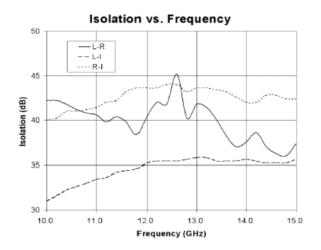


Rev. V2

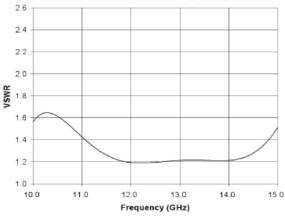
# Open Carrier Double-Balanced Mixer For Microwave Telecommunications

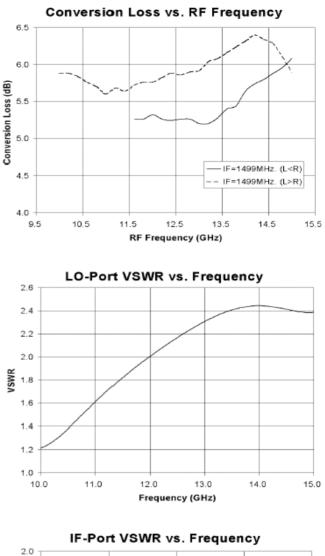
## **Typical Performance Curves**

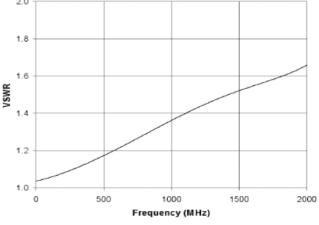












2

M/A-COM Technology Solutions Inc. (MACOM) and its affiliates reserve the right to make changes to the product(s) or information contained herein without notice. Visit <u>www.macom.com</u> for additional data sheets and product information.



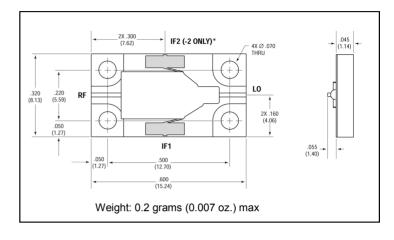
# Open Carrier Double-Balanced Mixer For Microwave Telecommunications

Rev. V2

# **Absolute Maximum Ratings**

Parameter	Absolute Maximum		
Operating Temperature	-54°C to +85°C		
Storage Temperature	-65°C to +100°C		
Peak Input Power	+23 dBm max @ +25℃ +20 dBm max @ +85℃		
Peak Input Current	50 mA DC		

# Outline Drawing: Open Carrier \* MC2720



\*For base model, only the IF1 port is connected. For the "-2" model, only the IF2 port is connected.

\* Dimensions are inches (millimeters) ±0.015 (0.38) unless otherwise specified.

M/A-COM Technology Solutions Inc. (MACOM) and its affiliates reserve the right to make changes to the product(s) or information contained herein without notice. Visit <u>www.macom.com</u> for additional data sheets and product information.