


TECHNICAL DATA SHEET

Description: In Building Public Safety

Antenna 450-490 MHz

PART NUMBER: PSIBUHF





Installed Antenna

Features:

- 450-490 MHz UHF operation
- · Aesthetically pleasing:
 - 1.5mm (0.060 inch) thickness to ceiling
- VSWR < 2:1
- Optimized To Low-Frequency In-Building Environments
- Size 15.75 x 15.75 inch (400 x 400 mm)

Applications:

- · IN-building repeater systems
- Police, Fire, Government
- Low profile ceiling mounting
- Enhanced for In-Building:
 - · Multi-floor coverage
 - Voids the nulls of traditional dipoles

All dimensions are in mm / inches

Issue: 1713

In the effort to improve our products, we reserve the right to make changes judged to be necessary. CONFIDENTIAL AND PROPRIETARY INFORMATION

This document contains confidential and proprietary information of Pulse Electronics, Inc. (Pulse) and is protected by copyright, trade secret and other state and federal laws. Its receipt or possession does not convey any rights to reproduce, disclose its contents, or to manufacture, use or sell anything it may describe. Reproduction, disclosure or use without specific written authorization of Pulse is strictly forbidden. For more information:

Pulse Worldwide Headquarters 15255 Innovation Drive #100 San Diego, CA 92128 USA Tel:1-858-674-8100 Pulse/Larsen Antennas 18110 SE 34th St Bldg 2 Suite 250 Vancouver, WA 98683 USA Tel: 1-360-944-7551 Europe Headquarters Pulse GmbH & Do, KG Zeppelinstrasse 15 Herrenberg, Germany Tel: 49 7032 7806 0 Pulse (Suzhou) Wireless Products Co, Inc. 99 Huo Ju Road(#29 Bldg,4th Phase Suzhou New District Jiangsu Province, Suzhou 215009 PR China Tel: 86 512 6807 9998



TECHNICAL DATA SHEET

Description: In Building Public Safety

Antenna 450-490 MHz

PART NUMBER: PSIBUHF

ELECTRICAL SPECIFICATIONS

Frequency 450-490MHz

Nominal Impedance 50 Ω VSWR * 2:1

Peak Gain * 4.5 dBi
Total Efficiency * 70 %

Power Withstand 6 watts

MECHANICAL SPECIFICATIONS

Antenna Color / Material White

Weight 700g (TBC)
Connector Type N Female

Cable Type RG402 Ø 4mm / 0.16"

Cable length 500mm / 19.7"

Cable retention: Pull off 30 N

Fixing system 4pcs M6 hex slot bolt & nut

ENVIRONMENTAL SPECIFICATIONS

Storage temperature MIL STD 801G: 24h at 85C and 24h at -40C

Temperature shock MIL STD 810G: Method 503.5, -40 for 1 hr to

+85C for 1 hr @ 15 deg.C/min rate of change;

3 cycles

Humidity MIL STD 810G: 24h at 60C and 95%RH

Vibration MIL STD 810G: 514.6 C-II



^{*} See test setup definition



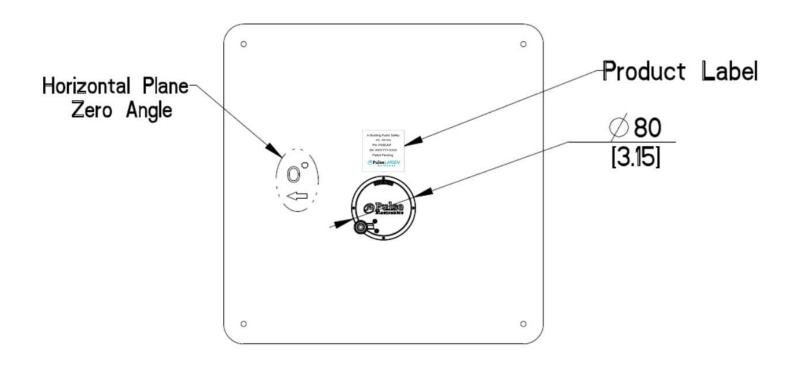
TECHNICAL DATA SHEET

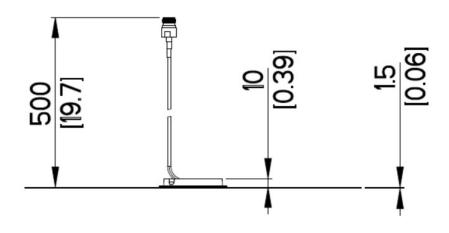
Description: In Building Public Safety

Antenna 450-490 MHz

PART NUMBER: PSIBUHF

MECHANICAL DRAWING









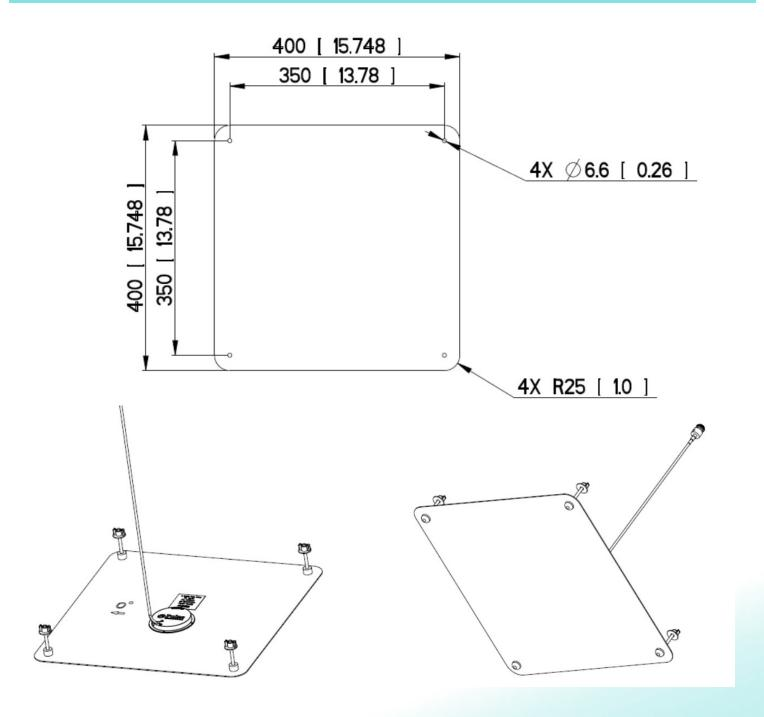
TECHNICAL DATA SHEET

Description: In Building Public Safety

Antenna 450-490 MHz

PART NUMBER: PSIBUHF

MECHANICAL DRAWING









TECHNICAL DATA SHEET

Description: In Building Public Safety

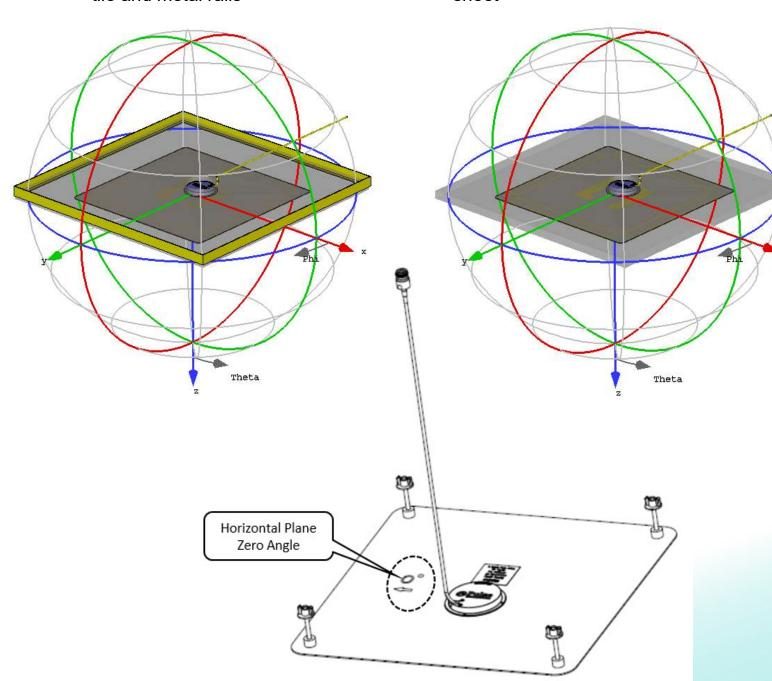
Antenna 450-490 MHz

PART NUMBER: PSIBUHF

TEST SETUP

Test setup with 2x2ft ceiling tile and metal rails

Test setup with 13mm drywall sheet



Issue: 1713

ROHS



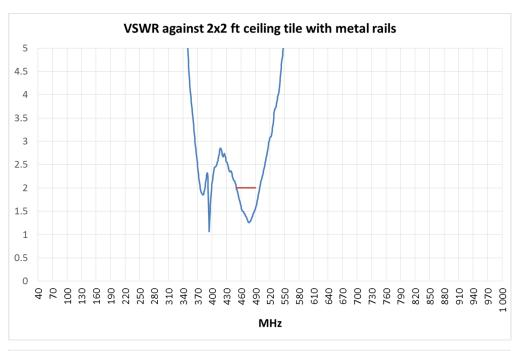
TECHNICAL DATA SHEET

Description: In Building Public Safety

Antenna 450-490 MHz

PART NUMBER: PSIBUHF

CHARTS









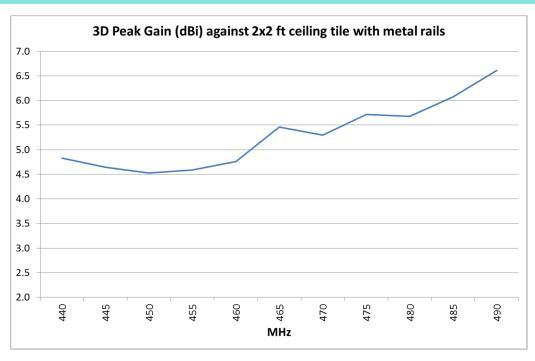
TECHNICAL DATA SHEET

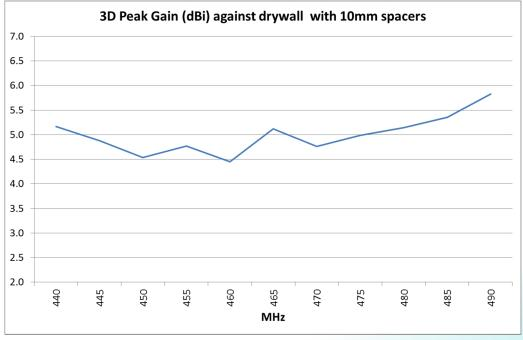
Description: In Building Public Safety

Antenna 450-490 MHz

PART NUMBER: PSIBUHF

CHARTS









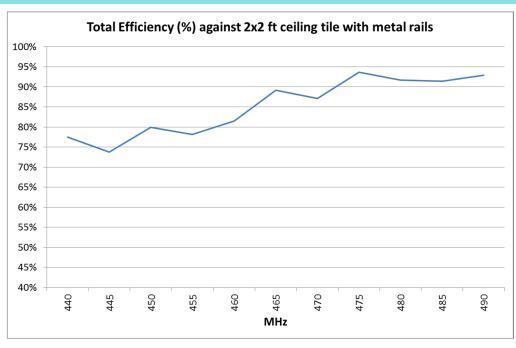
TECHNICAL DATA SHEET

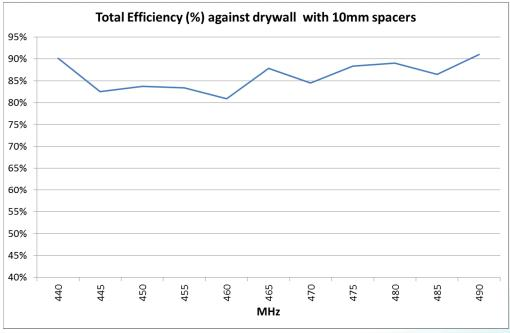
Description: In Building Public Safety

Antenna 450-490 MHz

PART NUMBER: PSIBUHF

CHARTS









TECHNICAL DATA SHEET

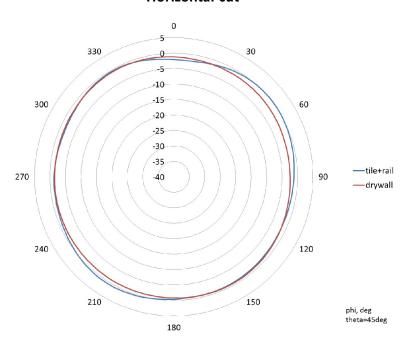
Description: In Building Public Safety

Antenna 450-490 MHz

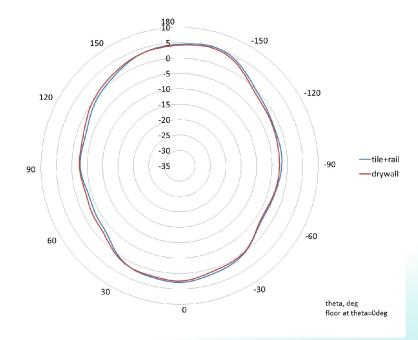
PART NUMBER: PSIBUHF

CHARTS

Horizontal cut



Vertical cut, Phi=90deg







9



TECHNICAL DATA SHEET

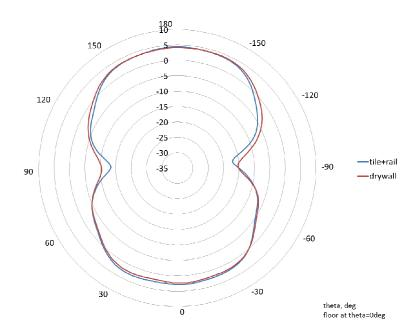
Description: In Building Public Safety

Antenna 450-490 MHz

PART NUMBER: PSIBUHF

CHARTS

Vertical cut, Phi=0deg







TECHNICAL DATA SHEET

Description: In Building Public Safety

Antenna 450-490 MHz

PART NUMBER: PSIBUHF

PACKAGING

- Each antenna packed in a plastic bag and a single box
- 1 label on each antenna with Part number, Description, Serial number, date code
- 34 single boxes of antennas (TBD) packed in a master carton.
- 1 label on each carton with Qty, Part number, Date code.



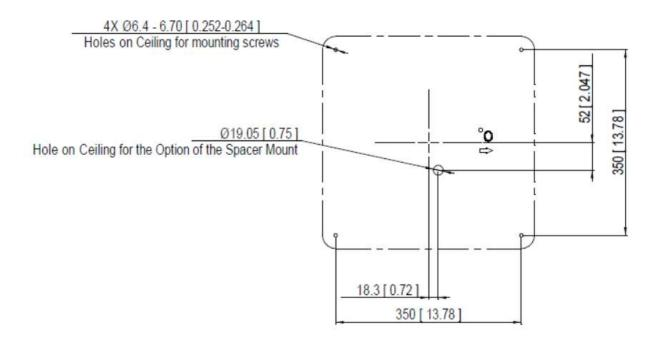
TECHNICAL DATA SHEET

Description: In Building Public Safety

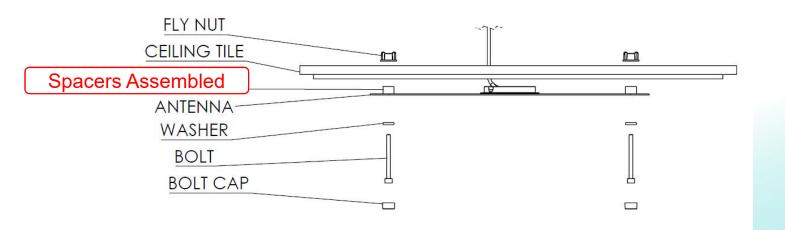
Antenna 450-490 MHz

PART NUMBER: PSIBUHF

Option - 1 Spacer Mount on Ceiling (The Spacers are assemoved)



P.S.: View from the Downside of the Ceiling.



Issue: 1713

