# Surface Mount **High Pass Filter**

## RHPF-500+

 $50\Omega$ 500 to 6500 MHz

## The Big Deal

- · High rejection
- Good VSWR
- Wide passband
- Miniature shielded package



Generic photo used for illustration purposes only CASE STYLE: CK605-5

### **Product Overview**

RHPF-500+ is a 50Ω high pass filter in a shielded package (size of 0.500" x 0.500" x 0.197") fabricated using SMT technology. Covering 500 to 6500 MHz band width, these units offer good matching within the passband and high rejection. In addition it has repeatable performance across production lots and consistent performance across temperature.

## **Key Features**

Feature	Advantages			
Fast roll-off	Fast roll-off, this will attenuate frequencies closer to the passband with good rejection.			
Good VSWR for broad band	This enables the filter to provide good matching over broad band frequency.			
Small size, 0.500" x 0.500" x 0.197"	The small surface mount package enables the RHPF-500+ to be used in compact designs.			

A. Performance and quality attributes and conditions not expressly stated in this specification document are intended to be excluded and do not form a part of this specification document.

B. Electrical specifications and performance data contained in this specification document are based on Mini-Circuit's applicable established test performance criteria and measurement instructions.

C. The parts covered by this specification document are subject to Mini-Circuits standard limited warranty and terms and conditions (collectively, "Standard Terms"); Puchasers of this part are entitled to the rights and benefits contained therein. For a full statement of the Standard Terms and the exclusive rights and remedies thereunder, please visit Mini-Circuits' website at www.minicircuits.com/MCLStore/terms.jsp

# High Pass Filter

 $50\Omega$ 500 to 6500 MHz

## RHPF-500+



Generic photo used for illustration purposes only

#### CASE STYLE: CK605-5

#### Electrical Specifications at 25°C

Parameter		F#	Frequency (MHz)	Min.	Тур.	Max.	Unit		
Stop Band	Rejection Loss	DC-F1	DC-400	45	50	-	dB		
		F1-F2	400-430	20	30	-	dB		
	VSWR	DC-F1	DC-430	-	20	-	:1		
Pass Band	Insertion Loss	F3-F4	500-3000	-	1.4	2.0	dB		
		F4-F5	3000-6500	-	1.7	3.0	dB		
	VSWR	F3-F4	500-3000	-	1.4	1.6	:1		
		F4-F5	3000-6500	-	2.0	-	:1		

Maximum Ratings					
Operating Temperature	-40°C to 85°C				
Storage Temperature	-55°C to 100°C				
RF Power Input	1W Max.				

Permanent damage may occur if any of these limits are exceeded.

## **Applications**

**Features** 

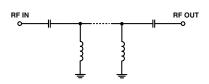
· High Rejection

 Good VSWR · Wide passband

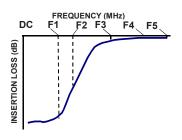
- Defence systems
- · Aeronautical mobile

· Miniature shielded package

#### **Functional Schematic**



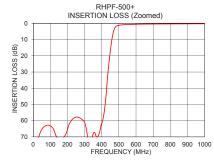
#### **Typical Frequency Response**

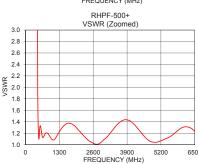


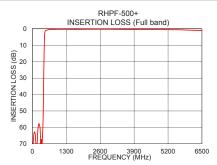
+RoHS Compliant The +Suffix identifies RoHS Compliance. See our web site for RoHS Compliance methodologies and qualifications

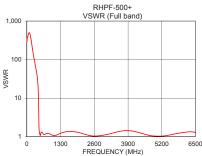
### Typical Performance Data at 25°C

Frequency (MHz)	Insertion Loss (dB)	VSWR (:1)
0.3	105.68	362.24
1.2	96.47	354.06
5.0	77.74	399.57
10.0	76.29	408.07
100.0	63.09	410.66
250.0	57.78	81.66
400.0	61.81	31.41
430.0	38.16	22.63
432.0	35.52	21.76
436.0	30.81	19.77
442.0	24.56	15.97
446.0	20.72	12.86
450.0	17.11	9.60
460.0	9.49	3.82
474.0	3.30	1.74
480.0	2.18	1.50
500.0	1.18	1.16
3000.0	0.22	1.09
5000.0	0.39	1.04
6500.0	0.93	1.23









- Notes

  A. Performance and quality attributes and conditions not expressly stated in this specification document are intended to be excluded and do not form a part of this specification document.

  B. Electrical specifications and performance data contained in this specification document are based on Mini-Circuit's applicable established test performance criteria and measurement instructions.

  C. The parts covered by this specification document are subject to Mini-Circuits standard limited warranty and terms and conditions (collectively, "Standard Terms"); Purchasers of this part are entitled to the rights and benefits contained therein. For a full statement of the Standard Terms and the exclusive rights and remedies thereunder, please visit Mini-Circuits' website at www.minicircuits.com/MCLStore/terms.jsp