

## Cascadable Amplifier 10 to 500 MHz

Rev. V3

#### **Features**

HIGH GAIN: 20.5 dB (TYP.)LOW NOISE: 1.7 dB (TYP.)

### **Description**

The A75-3 RF amplifier is a discrete hybrid design, which uses thin film manufacturing processes for accurate performance and high reliability.


This single stage bipolar transistor feedback amplifier design displays impressive performance over a broadband frequency range. Both TO-8 and Surface Mount packages are Hermetically sealed, and MIL-STD-883 environmental screening is available.

### **Ordering Information**

Part Number	Package
A75-3	TO-8
SMA75-3	Surface Mount
MAAM-008317-CA7503	SMA Connectorized **

<sup>\*\*</sup> The connectorized version is not RoHs compliant.

### **Product Image**



## Electrical Specifications: $Z_0 = 50\Omega$ , $V_{CC} = +15 V_{DC}$

	Units	Typical	Gua	ranteed
Parameter		25°C	0° to 50°C	-54° to +85°C*
Frequency	MHz	1-600	10-500	10-500
Small Signal Gain (min)	dB	20.5	19.5	19.0
Gain Flatness (max)	dB	±0.2	±0.5	±0.7
Reverse Isolation	dB	25		
Noise Figure (max)	dB	1.7	2.3	2.8
Power Output @ 1 dB comp. (min)	dBm	3.0	2.0	1.5
IP3	dBm	+16		
IP2	dBm	+15		
Second Order Harmonic IP	dBm	+21		
VSWR Input / Output (max)		1.5:1 / 1.5:1	1.8:1 / 1.8:1	2.0:1 / 2.0:1
DC Current @ 15 Volts (max)	mA	14	16	18

## **Absolute Maximum Ratings**

Parameter	Absolute Maximum			
Storage Temperature	-62°C to +125°C			
Case Temperature	125°C			
DC Voltage	+21 V			
Continuous Input Power	+13 dBm			
Short Term Input power (1 minute max.)	50 mW			
Peak Power (3 µsec max.)	0.5 W			
"S" Series Burn-In Temperature (case)	125°C			

### Thermal Data: $V_{CC} = +15 V_{DC}$

Parameter	Rating	
Thermal Resistance $\theta_{jc}$	170°C/W	
Transistor Power Dissipation P <sub>d</sub>	0.099 W	
Junction Temperature Rise Above Case T <sub>jc</sub>	17°C	

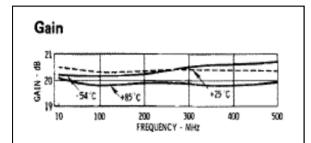
<sup>1 \*</sup> Over temperature performance limits for part number CA75-3, guaranteed from 0°C to +50°C only.



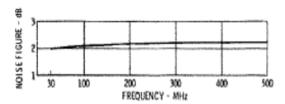
# Cascadable Amplifier 10 to 500 MHz

Rev. V3

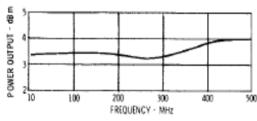
## Typical Performance Curves at +25°C



### Noise Figure

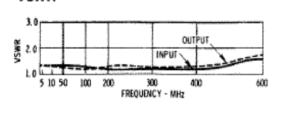


### Power Output\*

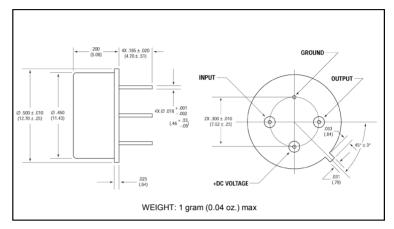


\*at 1 dB Gain Compression

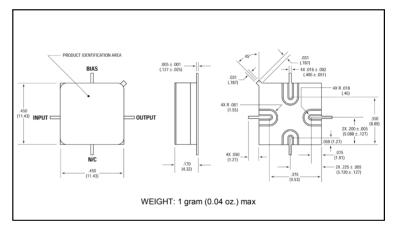
#### **VSWR**



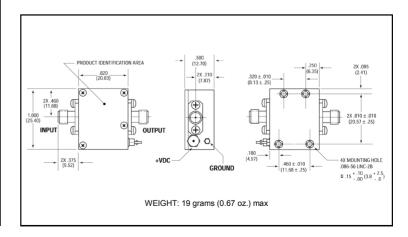
## Outline Drawing: TO-8 \*



## Outline Drawing: Surface Mount



## Outline Drawing: SMA Connectorized \*



\* Dimensions are inches (millimeters) ±0.015 (0.38) unless otherwise specified.